



Annual report

Overview

THE YEAR 2018

2.1
billion francs
total operating revenues in 2018

35
million francs
operating income (EBIT) in 2018

THE MOST IMPORTANT EVENTS

- Repower recorded a gratifying business result, with total operating revenues of 2.1 billion francs and EBIT of 35 million francs.
- To some extent Repower was already able to take advantage of improved conditions on the market when it came to capitalising on its assets.
- In 2018 Repower continued to follow through on its promise of "made by the pros for the pros" to acquire very attractive work from third parties.
- The annual general meeting held on 16 May 2018 elected Dr Monika Krüsi as the new chair of the board of directors
- The beginning of December saw the creation of the Italian subsidiary Repower Renewable, which considerably increases Repower Italy's interests in renewable electricity generation assets. The Repower Renewable portfolio comprises hydropower, solar and wind power installations.
- Repower Italy has designed a new, completely digital distribution channel which now enables customers to get a flat quote for electricity and gas packages.
- The company continues to drive the electro-mobility theme forward in Switzerland and Italy. New partnerships, product innovations and tools, and gratifying sales figures, confirm the importance of electric vehicle-related services.
- At the end of 2018 the Customer Value Centre, a centre of competence designed to serve as a single point of
 contact, went into operation. It enables Repower to give its customers an optimised experience and channel
 their needs even more effectively.
- In the Landquart area Repower dismantled 13 electricity pylons and constructed a new underground cable line. The new line is higher-capacity and easier to maintain, as well as returning the landscape to its original
- Despite a technical failure, the performance of the Teverola power plant in Italy was well above expectations.

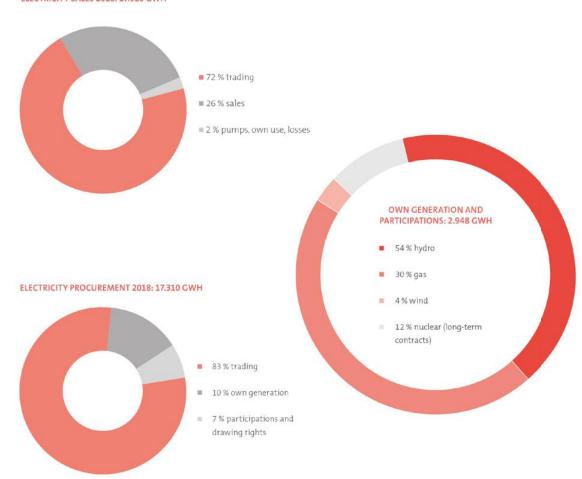
FINANCIAL HIGHLIGHTS

	2018	2017	2016	2015	2014
	Swiss GAAP	Swiss GAAP	Swiss GAAP		
	FER	FER	FER	IFRS	IFRS
CHF million					
Revenue and income					
Total operating revenue	2,090	1,847	1,724	1,890	2,273
Earnings before interest, taxes, depreciation and					
amortisation (EBITDA)	82	79	52	41	77
Depreciation/amortisation and value adjustments	-47	-45	-30	-109	-51
Earnings before interest and taxes (EBIT)	35	34	22	-69	26
Group earnings	16	20	-1	-136	-33
Balance sheet					
Balance sheet total at 31 December	1,873	1,822	1,701	1,828	2,126
Equity at 31 December	807	769	737	600	766
Equity ratio	43%	42%	43%	33%	36%
Further key figures					
Energy gross margin	223	208	194	178	240
Economic value added	-20	-18	-29	-112	-57
Funds from Operations (FFO)	60	72	30	11	63
Cash flow from operating activities	55	43	78	17	98
Net debt	45	-2	-9	270	234
Net debt factor	0,5	0.0	-0,1	4,5	2,6
FFO/net debt	134.1%	< 0%	< 0%	4,1%	26,8%
Investments	35	32	33	31	35
Headcount (FTE)	591	578	563	632	666



ENERGY BALANCE SHEET

ELECTRICITY SALES 2018: 17.310 GWH

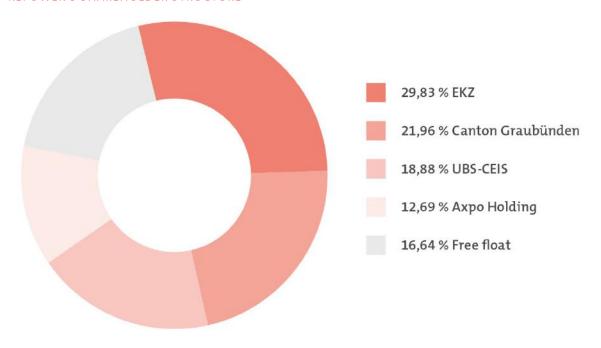


STOCK STATISTICS

Share capital	7,390,968	re	egistered shares		@ CHF	1.0	0 CHF	7.4 million
						201	8	2017
Prices (CHF) on OTC-X, Berner Kantonalbank								
Registered share					High	8	0	68
					Low	6	6	55
Dividends (CHF)		2018 1)		2017		2016		2015
Registered share		0.50		0.00		0.00		-
Bearer share		-		-		-		0.00
Participation certificate (PC)		-		-		-		0.00

¹⁾ The 2018 dividend is subject to the decision of the annual general meeting. There are no restrictions or limitations on voting rights.

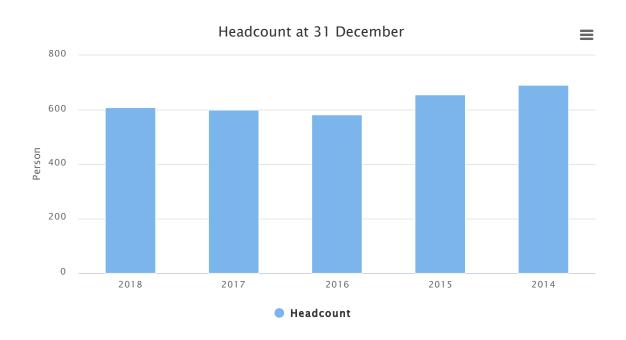
REPOWER'S SHAREHOLDER STRUCTURE



HEADCOUNT

at 31 December	2018	2017
Total 1)	610	599
Switzerland	442	438
Italy	168	161
Trainees	30	30
Sales consultants Italy	599	602

1) For the numbers in full-time equivalents (FTEs) see "Financial highlights" table.



"Repower operates power generation assets in the same region as we do, so they understand our needs. They spare us the glossy brochures. Instead they give us cost-efficient, practical solutions."

Michael Roth, director at the Engadiner

Kraftwerke utility



Annual report

Foreword from the chair of the board of directors and the CEO





Further innovations and an ever-growing number of exciting third-party contracts set the tone in 2018. When it comes to capitalising on its assets, to some extent Repower has already been able to take advantage of the improved conditions on the market. The creation of Repower Renewable, a new joint venture encompassing renewable energy plants and projects in Italy, underscores Repower's strategy of investing exclusively in renewable generation assets. Operating income (EBIT) was higher than the previous year at CHF 35 million.

In its core business, Repower was already able to capitalise to some extent on better market conditions and profitably exploit price volatility in its own trading activities. The company was also able to further extend its position as a service provider in the electricity and gas business, as well as its sales business in Italy. In 2018 Repower continued to focus on rigorously positioning itself as a sales and service organisation; as in 2017,

these efforts were successful. Repower won third-party contracts worth around 15 million francs, making a significant contribution to the successful financial year. Since the launch of its Customer Value Centre in December 2018, Repower has been even more focused on its customers. It has also driven digitalisation efforts further ahead: thanks to a completely new digital distribution channel, customers in Italy can now get quick and easy flat quotes for electricity and gas packages. The company has also continued to develop and refine its existing SMARTPOWER, EASYASSET, ENERGYSPACE and REPRICER products (more on products here).

Repower Renewable, Repower Italy's new subsidiary, is part of a systematic strategy to invest exclusively in renewable generation assets. One wind farm acquired from Elettrostudio Energia is still under construction. Once this installation is completed, Repower Renewable's generation assets will together have a total capacity of 85 megawatts and produce 170 gigawatt hours annually. Repower has enhanced its product range with the addition of SUN@HOME, a solution for using and storing energy from the sun that also enables customers to optimise their consumption of their own energy. In 2018 Repower entered into new partnerships promising to yield beneficial synergies; they included Minergie, Jaguar and SwissPass. In the coming years Repower will continue to invest in the future and in product innovations revolving around the needs of customers.

ENVIRONMENT

The market environment remained challenging in 2018; one of the challenges was volatility, including volatility in the EUR/CHF exchange rate. The positive but volatile development of prices led to uncertainty in the market. Prices can be expected to continue to recover in the next few years. In the context of amendments to the Electricity Supply Act, in October the Swiss Federal Council again debated the full liberalisation of the Swiss electricity market. Repower would welcome complete liberalisation, but not over-regulation. In Italy a general recovery in the renewable energy market is expected. Repower has responded to this development with the establishment of Repower Renewable.

EARNINGS

Despite the difficult market conditions, Repower again recorded positive results in 2018. At CHF 2.1 billion, Repower's 2018 total operating revenues were 13 per cent up on the previous year's figure. At CHF 35 million, operating income (EBIT) was higher than in 2017 and significantly better than the expectations communicated with the half-year results. The main reasons for this were positive results in generation, trading and sales thanks to improved market conditions in both Switzerland and Italy, and the unexpectedly strong performance of the Teverola combined cycle gas turbine plant in Italy. The good results were likewise helped by revenues of 15.1 million francs from third-party contracts in Switzerland. Last but not least, costawareness and efforts on the part of staff also made a positive contribution.

The equity ratio is a solid 43 per cent. There was a significant year-on-year increase in cash flow from operating activities to CHF 55 million; this figure exceeded investment by a clear margin.

2.1 billion francs

total operating revenues in 2018

35 million francs

operating income (EBIT) in 2018

THANK YOU

The people who work for Repower are at the heart of the progress without which the business could not have developed last year. We would like to express our warm thanks for their contribution. We would also like to thank our customers, partners and shareholders for the trust they have placed in us.

OUTLOOK AND OBJECTIVES

Conditions on the market remain challenging, not least thanks to the volatile EUR/CHF exchange rate. In the next few years electricity prices can be expected to remain at a positive level for Repower, creating the basis for solid growth prospects. All in all, Repower can look to the future with confidence. The reorganisation is bearing fruit, and we anticipate an even greater number of third-party contracts next year. A healthy balance sheet creates the basis for a positive outlook. Electromobility continues to gather pace, and with it the development of new and existing products. SMARTPOWER, Repower's intelligent all-in package for futureproof smart metering and energy management, makes a concrete contribution to the goals of Energy Strategy 2050, and was evolved further in 2018. Repower maintains and modernises its grids and production facilities on an ongoing basis. In the next few years there will be considerable investment in generation assets in the Valposchiavo in particular. For 2019 Repower anticipates operating results higher than 2018 levels.

> U. Vüsi U. VIII Chairman of the Board of Directors

Kurt Bobst CEO



Annual report

Repower: recommended by apprentices

In 2018 Repower was awarded the "Great Place to Start" label as one of the best Swiss companies to do an apprenticeship. This result was thanks to the responses of Repower's apprentices themselves in a survey conducted by the workplace culture experts at A Great Place to Work: 96 per cent of Repower apprentices said that overall Repower was an excellent place to train. In addition to their responses, the evaluation took account of Repower's training concept and policy. The Great Place to Start label was first awarded in 2017, and since 2018 has been a firm feature of the Great Place to Work Switzerland portfolio of labels.

Repower is proud of this award, which shows that young people feel well at Repower:

"Motivated people are the key to the success of any business venture. It's particularly important to have motivated young people: they're our most precious asset."

Kurt Bobst, CEO of Repower

FOUR QUESTIONS TO AN UPCOMING REPOWER GENIUS

Zanin Baltic, who is doing her commercial apprenticeship at Repower, gave an interview to the experts at a Great Place to Work:

Siehe Video: https://www.whatchado.com/de/stories/embed/zanin-baltic

REPOWER DEVELOPS POTENTIAL

In May 2018 a new advertising campaign for apprenticeships was launched with the slogan "We help you fulfil your potential". The campaign revolved around the characters of famous mathematical, musical and scientific geniuses played by five Repower apprentices. Among other things the campaign included posters, print ads, advertorials and screen features in public transport raising awareness of information events held in June 2018. The campaign was a great success and will be continued in 2019.



Zanin Baltic at the photoshoot for the new advertising campaign

MAKING OF THE CAMPAIGN

Siehe Video: https://player.vimeo.com/video/323710792

AN APPRENTICESHIP AT REPOWER COMES WITH MANY BENEFITS:



"I love working for Repower: every morning I leave for work in a good mood because I know my teammates will guide and support me. My trainers are always very patient and professional, and give me enough time to get to know new topics and explore them in more depth."

Alan Raselli, 4th-year apprentice automation technician

- An apprentices' camp
- LAP preparatory camp
- Share of public transport expenses paid
- School materials paid
- Special bonus for particularly good school marks
- Motivated team
- Optimum training facilities
- Achievement-friendly company

REPOWER OFFERS APPRENTICESHIPS IN DIFFERENT TRADES:

- Commercial employee (E or M profile)
 Landquart, Poschiavo
- Grid electrician (EFZ/CFC/AFC)
 Küblis, Landquart, Ilanz/Disentis, Bever, Poschiavo
- Automation technician (EFZ/CFC/AFC/AFQ)
 Poschiavo
- Electricity planner (EFZ/CFC/AFC/AFQ)
 Ilanz, Poschiavo/Bever
- Polymechanic (EFZ/CFC/AFC/AFQ)
 Poschiavo, Küblis
- Draughtsperson (EFZ/CFC/AFC/AFQ) (architecture)
 Poschiavo
- IT technician (EFZ/CFC/AFC/AFQ)*
 Poschiavo

^{*} Apply via Informatik Ausbildungszentrum Engadin IT training centre

We develop your potential Your apprenticeship at Repower

The slogan of the advertising campaign.



Annual report

Market Switzerland segment

HIGHLIGHTS

Last year Repower was able to profit from recovering prices and price volatility. Good hydrological conditions enabled generation assets to be optimally exploited, and customer relationships were further extended. Even greater proximity to customers enabled by the group's realignment continued to pay dividends, resulting in a gratifying development in contracts and services for third parties. In 2018 Repower made substantial investment in its grid and generation assets.

Repower also moved the electromobility/electric vehicle (EV) business forward. In 2018 PLUG'N ROLL Powered by Repower unveiled new and improved hard and software, as well as entering into new partnerships: Repower and RhB equipped 11 railway stations in Graubünden with PLUG'N ROLL charging points to meet growing demand for facilities for EVs at key tourist stations. Since October 2018, Jaguar Land Rover Schweiz AG has been recommending its customers to use the COPPER charging station from the PLUG'N ROLL range of products. Also since October 2018, SwissPass holders have been able to use Repower's network to charge their vehicles with green power. EKS (Elektrizitätswerk des Kantons Schaffhausen) signed a distribution partnership with Repower. All these new partnerships augment partnerships with EKZ Eltop, Swiss Prime Site Immobilien and Raststätte Thurau AG initiated in the first six months of the year. The multifunctional E-LOUNGE bench received gold in the Public Design category of the 2019 German Design Award – the highest distinction in this international design competition.

"The partnership with PLUG'N ROLL gives us and our customers maximum flexibility and an all-inclusive service coupled with an innovative solution. The Schaffhausen area is now equipped for the future of transport"

Florian Donno, Head of Energy Services at the Canton Schaffhausen electricity utility In 2018 Repower launched a blog for utilities to strengthen contact and dialogue with its business partners. The blog is a platform for Repower to regularly share its expert knowledge as an energy industry service provider, adding value for existing and potential partners with highly topical content. To accompany this Repower also initiated a utilities newsletter to propagate its content among experts.

INTERVIEW

IN THIS INTERVIEW MICHAEL HARMS, REPOWER'S SOCIAL MEDIA MANAGER, REPORTS ON REPOWER'S SOCIAL MEDIA ACTIVITIES:

WHY DID REPOWER DECIDE TO LAUNCH A BLOG FOR UTILITIES?

Our utilities blog, written by experts for experts, is primarily designed to transfer our know-how in energy and take our skills and capabilities to an outside audience. These specialist articles, in most cases written without product placement, are a way of entering into dialogue, on an equal basis, with our current and potential customers. We see our utilities blog as a free customer service that also gives our staff and experts a voice to speak for Repower to the world outside.

WHAT TOPICS DOES THE BLOG FOCUS ON?

In 2018 we initiated three categories. Under Energy Strategy we deal with issues such as climate certificates, security of supply and mobility/transport. Under Innovation, interested readers can go into topics such as smart grids and energy management systems in more depth. Under Market and Renewable Energy we report, for example, on the energy transition and electricity market liberalisation. What's important here is to always address topical, relevant energy-industry issues and link them in to the current debate.

WHAT CHANNELS IS THE UTILITIES BLOG AVAILABLE ON?

It's easiest to go to our website <u>blog.repower.com</u>. On the homepage you can also sign up for the utilities newsletter to make sure you don't miss out on new developments. Repower is also present on the <u>LinkedIn</u> and <u>XING</u> business networks. Here online-savvy users will find more exciting news around Repower in addition to our blog posts.

IS REPOWER ENGAGED IN OTHER SOCIAL MEDIA ACTIVITIES AS WELL?

Alongside LinkedIn and XING we also have a special <u>Facebook</u> page for parents of apprentices. And in line with the audience, we've set up an <u>Instagram account</u> for current and potential apprentices. We run a <u>Facebook</u>, <u>Twitter</u> and <u>LinkedIn</u> page for our full-service electromobility provider PLUG'N ROLL. We also have a <u>blog</u> for electric vehicle fans, and send them an energy-rich <u>newsletter</u> on a regular basis. At Repower we don't see social media as a challenge. We see it as an opportunity for everyone. For this reason we recently published social media guidelines to help employees active on social media find their way around these different platforms.



To further advance our corporate strategy of placing our customers at the heart of everything we do, at the end of 2018 we launched our Customer Value Centre in Landquart. It's a competence centre designed to serve as a single point of contact for the Swiss market. With one place and a single phone number to call, we can offer our customers an even better experience.

PROJECTS

Collaboration with municipality of Poschiavo extended

In 2011 growing requirements and regulation prompted the municipality of Poschiavo and Repower to embark on a close cooperation to plan, build and operate the distribution grid. At the beginning of 2018 the grid services agreement underlying the partnership was reviewed and adapted to the current circumstances. In February the amended agreement was signed in the course of a visit to the Robbia control centre, entering into force retroactively on 1 January 2018. Added to this, Impresa elettrica comunale Poschiavo (IECP) signed a new electricity supply agreement.

Reinforcement of the Landquart grid

In 2018, 13 electricity pylons in the Landquart area were dismantled to upgrade the natural landscape, with a new underground cable line constructed to replace overhead lines owned by Repower and RhB (50 and 66 kV respectively). The new line is higher-capacity and easier to maintain. In early 2018 its construction was completed, and Repower's Landquart substation was extended and subsequently commissioned. The greatest challenge was assuring security of supply throughout and keeping any necessary shutdowns as short as possible. Another challenge was installing the new cable line, which required substantial work around 60 metres up the lattice tower. In December 2018 the old overhead line and its 13 pylons were dismantled. Investment in this project has come to around seven million francs, split between Repower and RhB on the basis of their shares in the assets. The two 66-kV RhB lines, which for a section used to run parallel to the Repower line, were also rerun underground.

Watercourse restoration and rehabilitation at Miralago

Under the terms of the new concession project, the continued operation of the Campocologno power plant requires measures to connect the river Poschiavino along its length where the Lago di Poschiavo lake discharges, and to regulate the flow of the Poschiavino. The regulating weir at the Miralago water intake is also to be upgraded. For this reason Repower is planning to make improvements to the fish ladders and fish protection set-up in Miralago.

Sale of the Klosters-Davos power line

Repower sold the Klosters-Davos power line, and ceded its ownership interest in the Davos-Filisur line, to EWD. The two companies agreed to a long-term collaboration. Closing of the transaction is anticipated in 2019.

Work and services for third parties

The positive 2018 results were helped among other things by numerous contracts for third parties. Repower's rigorous positioning as a sales and service-oriented organisation continues to bear fruit. In 2018 it won contracts worth around 15 million francs.

Martina power plant and Pradella switchyard

The contract to retrofit the Martina power plant (Lot 2) awarded by Engadiner Kraftwerke (EKW) involved the renewal of the energy transfer system of the Martina hydropower plant. The project encompassed overhauling the existing 110-kV gas insulated switchgear installation, replacing the 16-kV switchgear, and dimensioning, engineering, delivering and assembling the entire replacement secondary systems. In the course of the project Repower also renewed the plant connection at the Pradella control room. Visualisation and control for the two switchgear installations now take place at Pradella via Repower's control system infrastructure. The necessary execution and commissioning work was done largely while equipment was running. The overhauled and new switchgear installations were successfully commissioned and handed over to the customer on schedule. The project was completed at the beginning of December 2018.

Newly constructed substations

NEWLY CONSTRUCTED AVEGNO SUBSTATION

In the course of modernising the Swiss transmission network it was necessary to completely replace Swissgrid's existing Avegno substation in the Vallemaggia in Canton Ticino. The work started back in July 2014. Repower took care of managing construction and commissioning on behalf of Swissgrid. The new substation building, including a new anchor portal, was built parallel to the existing switchyard. After that the overhead lines were progressively rerun and the new installation was commissioned. When the last line was rerun in May 2018, the new Avegno substation went into operation on schedule. Following that, the old switchyard was dismantled.

NEWLY CONSTRUCTED MENDRISIO SUBSTATION

The opening of the Gotthard and Ceneri base tunnels has boosted the SBB's rail transportation capacity on the Gotthard axis and increased power requirements. Assuring the supply of electricity to the railway has necessitated the construction of a frequency inverter and a 16.7 Hz substation in the Mendrisio Tana area. The fifty-year-old 50-Hz substation run by the Mendrisio municipal works, Aziende Industriali Mendrisio (AIM), has reached the end of its life cycle and has to be replaced. Since the SBB is planning a new railway electrification installation at the same site, the idea is to optimally exploit synergies in the delivery of the two projects. Repower has taken charge of planning, executing and commissioning two turnkey substations, including all the technical equipment necessary for operation and the preparatory construction work for the new frequency inverter in Mendrisio. The work in connection with SBB's Mendrisio project comes to a total of around 48 million francs, of which some 19 million falls to Repower. The construction work will go on until the end of November 2021.

Optimisation system service for SBB

Repower renewed its optimisation system service for SBB for a further year. The system allows SBB to optimise its entire portfolio, and is used for short-term power plant deployments, in the budgeting process, and for medium- and long-term project management. In addition the service includes price forecasting, market information and market access.

Liechtenstein utility LKW joins Repower balance group

In August 2018, Liechtensteinische Kraftwerke (LKW) joined Repower's balance group with part of its portfolio. The contract includes ENERGYSPACE functionalities (more on our products used for portfolio management at LKW <u>here</u>.

Various assembly contracts for Siemens and ABB

In 2018 Repower was sub-contracted by gas-insulated switchgear manufacturers ABB Schweiz AG and Siemens Schweiz AG to do assembly work on new construction projects at other utilities in Graubünden. The services involved assembling primary systems. These contracts will continue in 2019 with comprehensive work on behalf of ABB Schweiz AG on the gas-insulated switchgear installation at Swissgrid's Pradella B site.



INTERVIEW

REPOWER OFFERS ITS CORE COMPETENCIES IN THE FORM OF SERVICES FOR THIRD PARTIES. IN THIS INTERVIEW, ROLF CANTIENI, HEAD OF EXECUTION, NORTH, REPORTS ON EXCITING CONTRACTS AND THE DAY-TO-DAY CHALLENGES THEY ENTAIL:

WHAT THIRD-PARTY CONTRACTS DID REPOWER WORK ON IN 2018?

We worked on contracts for our customers in all areas of grid and generation: work on transmission grids and on grid and generation assets of other utilities, across the range of voltages. We also delivered public lighting projects for many local authorities. A new and very exciting development is the assembly work Repower has been subcontracted to do by equipment suppliers: I'm talking gasinsulated switchgear installations in the 72-kilovolt range built to extend and reinforce the grid.

HOW OFTEN DOES REPOWER GET AWARDED CONTRACTS FOR THIS SORT OF GAS-INSULATED SWITCHGEAR ASSEMBLY WORK?

Last year Repower did various jobs in this field. It started with a contract from Engadiner Kraftwerke for the retrofit of the switchgear at the Martina plant. Then in summer and autumn we set up more new installations in Canton Graubünden.

WHAT EXACTLY IS THE WORK DONE BY REPOWER?

This type of installation is always delivered in the form of individual components. For the contracts last year Repower supplied the personnel to mechanically assemble these components. For one job we also got to execute the secondary system, in other words the wiring and installation of the electrical control and protection system.

HOW DID REPOWER COME BY THIS CONTRACT?

Basically we were invited to tender. We'd managed to gather the requisite know-how on previous projects, so the customer was able to rely on Repower staff with the skills and experience to provide such highly-specialised services for third parties.

WHERE DO THE PEOPLE COME FROM WHO WORK ON THIS KIND OF CONTRACT?

Basically we try to find a local solution so that we can put together a team from the same region if possible. Sometimes this isn't possible because of other contracts. For this reason we sometimes bring together people from our various sites in the north, from the Surselva and Prättigau.

AREN'T THESE PEOPLE MISSED AT THEIR HOME SITE?

For this sort of contract an average of three or four people are deployed for several weeks or even months. But work on our grid and generation infrastructure still has to go on and be spread over the other people in the regions. This requires a special effort and flexibility from all our staff.

IT MEANS THAT PEOPLE IN THESE TEAMS HAVE TO SPEND MUCH OF THEIR WORKING TIME FAR AWAY FROM WHERE THEY LIVE.

That's correct. They spend more time in hotel rooms. Naturally that affects people's private lives and the hobbies they'd like to be spending time on. Some staff have too many private commitments to do this kind of work, while others are glad to take it on because they see it as a welcome change. Work for external customers can sometimes be very interesting from a technical point of view.

IS IT MOSTLY YOUNGER PEOPLE WORKING ON THESE TEAMS?

No. All age groups are involved, as is the case everywhere else within Repower. We want to keep it that way. Older, experienced staff have a lot of knowledge, and we want them to pass this on to their younger colleagues. Everyone benefits from that kind of knowledge transfer.

WHERE DO YOU SEE THE LIMITS OF THE STRATEGY OF WORKING ON CONTRACTS FOR THIRD PARTIES?

So far we've managed to position ourselves well in Southeast Switzerland, and we want to continue successfully delivering these contracts. In the medium term we want to go further down this path. Our new organisation gives us a very good basis for doing so. But we'll be keeping a close eye on the situation and exercising caution every step along the way. The goal is to increase the quality of our service for existing and new customers.



EBIT CONTRIBUTION

In 2018 Repower's Market Switzerland segment posted operating income (EBIT) of CHF 17.5 million.



Annual report

Market Italy segment

HIGHLIGHTS

Italy is one of the biggest markets in Switzerland for both electricity and gas. At the end of 2018 demand for electricity was 322 terawatt hours, 0.5 per cent above the previous year's level. A total of 167 terawatt hours of electricity were generated using fossil fuels, with 111 terawatt hours produced from renewable resources. Trasmissione Elettricità Rete Nazionale (TERNA), the Italian authority responsible for managing the grid, anticipates growing demand in the next few years. At 73 giga cubic metres, on the other hand, demand for gas came in slightly below the prior year figure.

Repower continued to profit from good market conditions in 2018, posting a very good result. At 81 gigawatt hours, 2018 production from the Giunchetto, Corleto Perticara and Lucera wind farms exceeded expectations. Despite downtime in the first half of the year, the Teverola combined cycle gas turbine plant delivered very good results.

Since December, Repower Renewable has also had a stake in Repower's generation business. Repower Italy's new subsidiary is part of a systematic strategy to invest exclusively in renewable generation assets. The joint venture was initiated in partnership with a leading European fund whose role is portfolio management and developing innovative projects in the field of renewable energy. Through its interests the new subsidiary Repower Renewable has a portfolio of nine wind farms, nine solar installations and two small hydro plants. The total value of the portfolio is around 100 million euros. Between the acquisition of the portfolio in December 2018 and the end of the year, 8.5 gigawatt hours had already been generated.

In this interview, Repower CEO Kurt Bobst gives a more in-depth insight into Repower Renewable:

Siehe Video: https://player.vimeo.com/video/325827609

Repower Italy continues to go for growth. In 2018, 175 new agents were hired. This figure underscores the success of the 2018 recruitment campaign. The average acquisition rate exceeded the annual target by a clear margin.

The latest electromobility solution is Repowere, a 100% electrically powered boat which was unveiled in September 2018 at the 58th Salone Nautico in Genoa. Repowere marks the continued evolution of an open boat into a model with a cabin. The boat can be charged using the PALINA and BITTA charging stations developed for electric road vehicles. The Repowere has attracted a great deal of interest, and not just in the media.

Repricer, a direct electricity and gas contract platform for large consumers, was upgraded and continued to generate numerous deals last year. This application plays a major role in customer loyalty and retention.

In 2018 Repower Italy introduced a better method for managing open SEPA direct debits, which helped improve accounts receivable management. It also designed a completely new digital distribution channel that enables customers to get quick and easy flat quotes for electricity and gas packages.

COMMUNICATION

Premio Speciale Repower innovation award

In November 2018 a special evening was held in the Agora auditorium of the Triennale Design Museum in Milan: the six start-ups in the final of the Premio Speciale Repower innovation award presented their projects to a prestigious panel of experts. The initiative was created in collaboration with the Premio Gaetano Marzotto, the most important start-up award at the European level. Winner of the Repower award was Userbot, a start-up working with artificial intelligence and machine learning in the context of CRM systems. The award ceremony was held as part of the closing event of the Premio Marzotto 2018 in the MAXXI museum in Rome.

In this interview Fabio Bocchiola, Head of Repower Italy and member of the Executive Board, gives an insight into the Premio Speciale Repower:

Siehe Video: https://player.vimeo.com/video/325828048

"La mobilità sostenibile" white paper: Repower publication on sustainable transport

Following the 2017 edition, last year also saw the publication of Repower Italy's annual white paper giving a general overview of sustainable transport and current issues. The idea for the publication was triggered by great demand for information from the world of sustainable transportation – demand that no other publication to date had managed to meet in an appealing, not-too-technical form. La Stampa, Italy's third-most important daily newspaper, described the white paper as one of the world's most relevant sources with respect to sustainable transport. Here you can download the latest edition of the white paper.

Triennale di Milano sponsorship

For years Repower Italy has sponsored the Triennale di Milano. Unique in Italy, the Triennale Design Museum presents Italian design in a mode that changes every year. In a prominent position in front of the Triennale are two PALINA charging stations and an E-LOUNGE from Repower, artistically showcased by illustrator Michele Tranquillini in a work depicting the future of electromobility.

First e-mobility route in Livigno, Italy

In June 2018 the first e-mobility route was inaugurated in the municipality of Livigno. Five PALINA charging stations went into operation on public sites, where for six months drivers could charge their electric vehicles for free. Before the inauguration a media conference was held featuring Fabio Bocchiola, Head of Repower Italy and member of the executive board, the mayor of Livigno, the transport assessor, and the mayor of Poschiavo. This just goes to show that electromobility is yet another good reason to strengthen ties between communities – also across borders.

EBIT CONTRIBUTION

The Market Italy segment's contribution to the Repower Group's operating income (EBIT) in 2018 came to CHF 29.3 million.



Annual report

Other activities

REPOWER RANKED AMONG THE 100 BEST EMPLOYERS IN SWITZERLAND

Repower was placed in the top 100 in a national employer rating conducted by Bilanz business magazine, and even made it onto the podium in the industry rankings. In collaboration with the Kununu rating platform, the Statista online portal asked Swiss employees what they liked about their employer and whether they would recommend them to other people. More than 20,000 employees were polled and around 95,000 appraisals considered for the subsequent ranking. The evaluation of the companies (employing at least 200 people) was based on employee responses plus responses from surveys on career portals such as Xing and Kununu.

REPOWER CUSTOMER PORTAL ALSO IN ROMANSH

Since 2018 Repower has been working hard to develop its customer portal. In the future, consumers will be able to use this platform to manage their energy use from the convenience of their own home. Thanks to the integration of SMARTPOWER, customers will be able to see their energy consumption in real time and switch connected equipment on and off as well. There will also be other useful functions for changing personal data or mode of payment, viewing bills and managing tariffs. From mid-2019 the new portal will be available in Romansh as well as in German and Italian.

KURT BOBST: 10 YEARS OF SERVICE

On 1 July 2018, CEO Kurt Bobst celebrated ten years with Repower. The team gave him a surprise to thank him for his many years of service to the company and its people, and for the constancy and stability he gives the business. The board of directors reiterated this vote of thanks.



Annual report

Well prepared for the future

Via alarm clocks, lights, coffee machines and hot showers, electricity accompanies us from the moment we wake right through the day. Without power we couldn't manage our daily lives. All this is putting the electricity grid under growing strain. More and more people want to use environmentally-, climate-friendly energy resources and take control of their own energy consumption. The future of energy will pose many challenges, especially for companies whose job it is to supply it. Repower is prepared, and is constantly working on new solutions to meet the needs of its customers and requirements of the federal government's Energy Strategy 2020.

Electromobility is now!

Read the article

Energy efficiency and digitalisation

Read the article



Annual report

Electromobility is now!

Electromobility is no longer a pipe dream. In fact it's the next big thing. Having recognised this development years ago, Repower already offers a wide range of products and matching service packages:

MARKET ITALY

HOMO MOBILIS BY REPOWER: LIVING THE REVOLUTION IN SUSTAINABLE TRANSPORT

People have always been on the move: whether hunting, discovering, fleeing or conquering, through long periods of our history Homo sapiens has forged a path through nature and constantly evolved – also in terms of mobility. With HOMO MOBILIS we want to present our vision of sustainable, comprehensive human mobility. People with a passion for moving around can use the Homo Mobilis by Repower Facebook, Instagram and Twitter channels as a source of current, reliable information (in Italian only) on the subject of sustainable mobility.



Michele Tranquillini produced this illustration exclusively for Repower to represent the mobility of the future.

Siehe Video: https://player.vimeo.com/video/324249791

REPOWERE: ELECTROMOBILITY ON WATER

The latest electromobility solution is Repowere, an all-electric boat. Repowere marks the continued evolution of an open boat into a model with a cabin. The boat can be charged using the PALINA and BITTA charging stations developed for electric road vehicles.



RECHARGE AROUND APP: EV CHARGING STATIONS WITHIN RANGE

Launched in 2018, the app enables electric vehicle drivers to find an available charging station near them by displaying all EV charging points available in Italy and abroad. Details such as availability, capacity, number of connections, etc., can be viewed remotely, with intelligent filters further refining the search. Then the driver can calculate a direct route to the chosen station. The new app has got a very good response in the marketplace and close media coverage.

MARKET SWITZERLAND

PLUG'N ROLL: THE FULL ELECTROMOBILITY SERVICE PROVIDER

PLUG'N ROLL provides a full range of services for four-wheeled electromobility. The PLUG'N ROLL electric vehicle charging station network already boasts more than 200 charging points in Switzerland, and is being constantly expanded. Thanks to roaming partnerships, people with a PLUG'N ROLL E-DRIVER CARD can charge at more than 40,000 stations in Switzerland and throughout Europe.

The product offering ranges from stations for use at home, by businesses and employers to charging facilities for municipalities, filling stations, providers of parking spots and car park operators, as well as hotels and restaurants. Various service packages round off the one-stop offering of end-to-end solutions.



The PLUG'N ROLL electric vehicle charging station network is being constantly expanded

E-LOUNGE: THE MULTIFUNCTION BENCH THAT SITS PERFECTLY IN ANY SETTING

The E-LOUNGE from Repower is a multifunctional solution to many needs. Constructed with oiled larch and coloured iron supports, the E-LOUNGE is an aesthetic object combining a bench and a charging station that looks equally good in urban and rural settings. Users can rest on the bench while charging their electric bikes and mobile devices such as tablets and smartphones via a total of six weatherproofed 230-volt power sockets and four bike stands. The bench also has adjustable LED lighting fitted discreetly to its underside that comes on automatically at nightfall.

The bench, created by the Milan design studio Antonio Lanzillo & Partners, is a blend of Italian design and Swiss technology and craftsmanship. Its good looks and functionality have earned it a gold German Design Award.

Siehe Video: https://player.vimeo.com/video/244606042



Energy efficiency and digitalisation: an interplay of money and the environment

Saving energy saves money and the environment. The focus is shifting to renewables. But protecting the climate is more than just moving over to a renewable supply of energy; people's awareness is also an important factor. The Swiss government is leading the way with its Energy Strategy 2050, followed by people and their desire to take control of their own energy needs. They're accompanied by Repower, which is developing the right products and increasingly tapping the power of digitalisation.

MARKET ITALY

VAMPA: FOR A HEALTHY BUSINESS



What is VAMPA?

VAMPA is an energy check-up for businesses done on the basis of thermal imaging that reveals differences in temperature in electrical equipment that could be the result of faults and anomalies.

Functions/services

- Thermographic inspection of electrical systems
- Check to ensure new equipment is installed correctly
- Maintenance by certified Repower technicians
- Analysis of inspection and recommendations for work to be done

Benefits

- Increases workplace safety
- Reduces costs of maintenance and repair
- Ongoing support from experts

Who can benefit from VAMPA?

Companies with electrical systems

EFFETTIVA: FOR COST-EFFICIENT ENERGY USE



eFFettiva

What is eFFettiva?

eFFettiva helps increase companies' energy efficiency by doing an ad-hoc energy analysis to check energy consumption and identify concrete savings potential.

Functions/services

- On-site check of equipment and production processes by Repower experts
- Real-time evaluation
- Analysis of data gathered over a specific period
- Summary of findings with comments and tips from a Repower expert

Benefits

- Precision measurement equipment for very accurate results
- Raises awareness in terms of adapting consumption patterns
- Concrete savings potential
- Ongoing support from experts

Who can benefit from eFFettiva?

Companies with electrical systems

DIODA: FOR ENVIRONMENTALLY-FRIENDLY LED TECHNOLOGY



DIODA

What is DIODA?

DIODA is highly efficient technology replacing conventional lighting with energy-saving LED solutions. DIODA enhances the working environment and guarantees firm savings at no additional expense.

Functions/services

- On-site analysis by Repower experts
- Recommendation for the appropriate LED solution
- If desired, dismantling existing lighting and installing the new LED system

Benefits

- Reduces energy consumption
- Reduces costs of maintenance
- Environmentally friendly and sustainable

Who can benefit from DIODA?

Companies with production halls, warehouses and large rooms and offices

FOCUS: FOR A MORE EFFICIENT BUSINESS



FOCUS

What is FOCUS?

FOCUS is a full, personalised energy diagnosis tailored to customers' needs. It shows when a company is using energy and for what.

Functions/services

- Checks of bills and production processes
- Checks of equipment and consumption habits using the most energy
- On-site inspection by Repower experts specialised in this field
- Analysis and recommendation for improving efficiency

Benefits

- Practical tips on boosting efficiency
- Potential savings
- Ongoing support from experts

Who can benefit from FOCUS?

 $Small\ and\ medium\text{-}sized\ manufacturing\ companies\ with\ high\ energy\ consumption$

SUN@HOME

What is SUN@HOME?

SUN@HOME is a solution for using and storing energy from the sun that also enables customers to optimise their own energy consumption. SUN@HOME involves planning and installing turnkey solar installations with an intelligent control system.

Functions/services

- Repower experts advise on, plan, install and operate system
- Repower obtains necessary authorisations for subsidies and certifications
- If desired, storage of solar energy not consumed
- App provides data in real time

Benefits

- Free and easy package: Repower experts look after everything
- Potential for up to 70% own use
- Concrete savings potential

Who can benefit from SUN@HOME?

Anyone, from owners of a traditional family home to operators of commercial facilities. The service is currently limited to Graubünden and adjacent areas.

"Working with Repower was extremely pleasant. Everything went really well, from the uncomplicated planning to their reliable and expert implementation. I'm very satisfied!"

Bettina Charrière, SUN@HOME pilot customer

SMARTPOWER: FOR FUTURE-PROOF ENERGY MANAGEMENT

SMARTPOWER

What is SMARTPOWER?

SMARTPOWER is an intelligent total package consisting of an output tariff, energy consumption visualisation and a control system. Capable of more than conventional smart metering systems, SMARTPOWER creates the right incentives for people to optimise their consumption habits.

Functions/services

- Innovative tariff based on the electrical output used
- Visualisation of consumption patterns via app
- Measurement data read directly from meters
- Also covers PV installations, heat pumps, batteries and electric vehicle charging sessions

Benefits

- Fair tariff model for end-consumers
- Enhances interaction with end-consumers, boosting loyalty and retention
- Optimises peaks in output
- Meets Energy Strategy 2050 requirements

Who can benefit from SMARTPOWER?

Energy utilities

EASYASSET

What is EASYASSET?

EASYASSET bundles all the important technical, financial and accounting data related to assets on a centralised, structured basis, making asset management considerably easier by capturing data in digital form.

Functions/services

- Viewing and changing asset-related data
- Running asset condition assessments
- Performing inspections and maintenance
- Job management

Benefits

- Makes day-to-day work substantially easier
- Digitalisation saves a lot of paper
- Easy and intuitive to use
- Online and offline access
- Equipment and operating system-neutral

Who can benefit from SMARTPOWER?

Energy utilities and companies with assets and facilities that have to be monitored continuously and maintained regularly.

ENERGYSPACE: FOR AN EASY-TO-MANAGE ENERGY PORTFOLIO



ENERGYSPACE

What is ENERGYSPACE?

ENERGYSPACE is a web-based platform that enables energy utilities to clearly visualise and manage their energy portfolios. It supports portfolio managers in their day-to-day work and helps utilities achieve their procurement objectives.

Functions/services

- Portfolio management
- Risk assessment Market access
- Managing and simulating transactions and hedging strategies
- Intelligent balance group management

Benefits

- Bundles market and customer information
- Models and evaluates energy portfolio
- Monitors risk exposure
- Manages energy portfolio

Who can benefit from ENERGYSPACE?

Energy utilities and commercial and industrial customers



Annual report

Sustainability

Any business activity has an impact on staff and the environment. Repower is committed to keeping this impact under control, improving it as far as possible on an ongoing basis, and creating sustainable offerings for its customers.

ENVIRONMENTAL AND WORKPLACE SAFETY

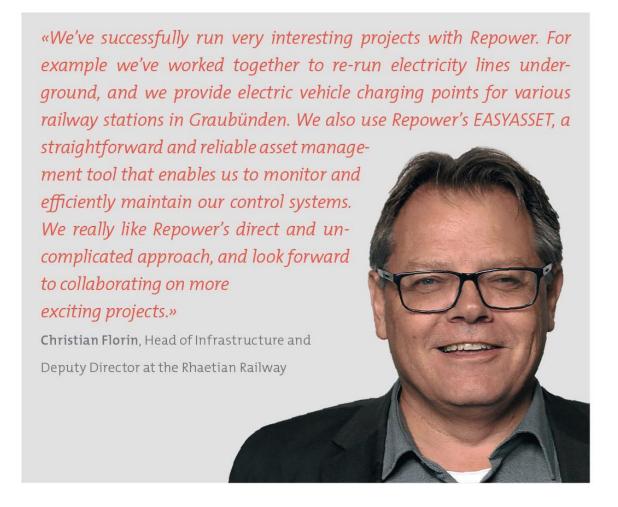
Repower sees its responsibility to its people and the environment as an integral component of the way the entire company is managed.

To maximise employee health and safety, the company has a corresponding management system in place that is certified in accordance with OHSAS 18001:2007 (Occupational Health and Safety Assessment Series).

Repower is committed to the safety of its employees. It conducts regular safety training for staff working on power plants and grid installations with the aim of reducing days of absence due to accidents at work and sickness. These courses are a permanent feature of measures at Repower designed to raise employee awareness of everyday risks and safety.

Repower has an ISO 14001:2004-certified environmental management system for handling environmentally-relevant processes. In recent years this system has helped the company reduce emissions continuously.

When renovating high-voltage lines Repower lays cables underground wherever it is possible and makes sense to do so. This is preferable in terms of conserving the landscape and limiting the effects of electromagnetic fields, but also involves extra expense. A good example of this is the grid upgrade in Landquart, completed in 2018, which involved dismantling 13 power pylons and running the lines underground.



The regulating weir at the Miralago intake is to be upgraded. For this reason Repower is planning to make improvements to the fish ladders and fish protection set-up in Miralago.

Repower also markets its health and safety know-how to other energy utilities. Besides advice and training it provides support with introducing and running health and safety and environmental management systems.

INTERVIEW

THE ENVIRONMENT IS ALSO AN IMPORTANT CONSIDERATION WHEN IT COMES TO REPOWER'S FLEET OF COMPANY VEHICLES. IN THIS INTERVIEW, FLEET MANAGER OLINTO CRAMERI PRESENTS REPOWER'S APPROACH TO FLEET MANAGEMENT:

HOW SUSTAINABLE IS REPOWER'S FLEET OF VEHICLES?

Repower is very committed to the environment and climate protection, so sustainability is a major concern when it comes to our fleet. In Switzerland traffic currently accounts for around a third of carbon emissions. With around 150 vehicles (cars, vans and special-purpose vehicles), a particularly important move is to gradually replace the fleet with electric vehicles (EVs).

WHEN DID ELECTRIC VEHICLES BECOME A CONSIDERATION IN REPOWER'S FLEET MANAGEMENT?

Repower has had energy-efficient vehicles in its sights for years. As the market slowly started opening up in this direction, in 2012 Repower acquired its first hybrid vehicle. In 2013 it was joined by an all-electric Renault Zoe. This was subsequently followed by more electric vehicles at the various sites in Switzerland, and also in Italy. Whenever possible we also make sure our electric vehicles run on green power.

HOW MANY VEHICLES WERE IN THE REPOWER FLEET AT THE END OF 2018?

At the end of 2018 Repower was using nine all-electric vehicles and two plug-in hybrids. So electric vehicles account for seven per cent of the fleet. Given that electric vehicles make up only around two per cent of the overall fleet in Switzerland, we're proud to be among the front-runners. This part of the market is evolving very quickly at the moment, so we're currently testing various models, wherever possible concentrating on all-electric production vehicles. Depending on the site and geographic location we use more or fewer electric vehicles.

WHAT'S THE MEDIUM- TO LONG-TERM PLAN FOR THE STRUCTURE OF THE REPOWER FLEET?

Repower intends to continue playing a pioneering role in EV. The plan is to acquire three or four new electric vehicles every year up to 2020, by which time around 12 per cent of the entire fleet will consist of EVs. From where we stand now it's not unrealistic to expect electric vehicles to account for around 40 or 50 per cent by 2028.

For us it's important for new vehicles to meet certain requirements, notably range and fitness for use in winter. Given the geographic location of our sites we also favour four-wheel-drive vehicles.

At present there are no appropriate alternatives on the market when it comes to replacing the special vehicles needed to maintain our assets. We're monitoring developments, and from mid-2019 or early 2020 we'll be replacing part of our fleet with a number of electric vehicles.

HOW ARE REPOWER STAFF INVOLVED IN THE QUESTION OF ELECTROMOBILITY?

Staff can use our company vehicles on a daily basis and see what they're capable of. If they buy a car they get the same terms (a fleet discount) as Repower. In 2018 we also launched a number of offers for staff: discounts on EV charging stations from PLUG'N ROLL (Repower's full electric vehicle service provider), free use of company vehicles and electric bikes for private purposes on weekends and holidays, and free charging at all PLUG'N ROLL charging stations. All Repower sites are equipped with charging stations. In Landquart there is a modern charging infrastructure with nine charging spots for electric vehicles.



STAFF

Repower employs a total of 610 people in Switzerland and Italy (as of 31 December 2018). In Switzerland, Repower also offers young professionals 30 apprenticeships in seven trades spread over different areas of Canton Graubünden. The group aspires to be an attractive employer and to offer fair conditions of employment. To limit staff turnover, Repower endeavours to develop and retain its staff. The company offers competitive compensation in line with each employee's skills and experience. Repower places the emphasis on systematic employee and management development and transparent internal communications. It also fosters an innovative corporate culture. Employees can help shape the future of the business by actively contributing to projects set up to develop new products and services.

COMPLIANCE

Repower complies with the provisions of the law and keeps close track of upcoming changes in the relevant legislation. This is the responsibility of the Group Compliance Officer (GCO), among other people. The GCO is not just charged with performing regular controls to ensure compliance with the law, but also with identifying compliance risks, doing prevention, and providing advice. He provides training to raise staff awareness of issues such as data and information protection, insider trading, fair market behaviour, correct accounting and dealing with conflicts of interest. He is also the first point of contact for staff wishing to report concerns or violations. The work of the Group Compliance Officer is documented in regular reports.

In 2018 the Group Compliance Officer held diverse trainings: various teams and individual members of staff took courses in combating corruption and internet fraud, data protection, compliance for managers, and a general introduction to compliance. In a simulated phishing campaign the compliance department worked with the IT department to raise staff awareness of the issue of hacker attacks.

PRODUCTS AND GENERATION

Since 1 January 2017 Repower has provided its basic supply customers only with 100 per cent renewable electricity. The retail product portfolio consists of the standard product Aquapower (100 per cent Swiss hydropower), Purepower (at least 5 per cent electricity from photovoltaic, biomass or wind installations in Graubünden; the remainder Swiss hydropower) and Solarpower (100 per cent solar power from Graubünden).

Repower has enhanced its product range with the addition of SUN@HOME, a solution for using and storing energy from the sun that also enables customers to optimise their consumption of their own energy. It covers planning and installing turnkey solar installations equipped with an intelligent control system that can be individually tailored to the needs of its customers.

In Italy, in addition to supplying business customers with TÜV-certified green power, Repower focuses on offering solutions to enable them to boost their energy efficiency. These offerings include eFFettiva (reducing electricity consumption), VAMPA (an energy check-up on the basis of thermal imaging), DIODA (LED lighting) and FOCUS (analysing energy consumption). In 2018 FOCUS was completely overhauled and new functions were added.

The beginning of December saw the creation of the Italian subsidiary Repower Renewable. Its portfolio comprises hydropower, solar and wind power installations. The creation of Repower Renewable, a new joint venture encompassing renewable energy plants and projects in Italy, underscores Repower's strategy of investing exclusively in renewable generation assets.

The two so-called green bonds totalling EUR 50 million issued by Repower in 2017 to fund various renewable electricity generation assets garnered international recognition, receiving the Green Bond Pioneer Award in London in 2018. Repower is the first Swiss company to conduct financing in this form. The two transactions underpin the execution of Repower's strategy and further optimise its financing profile. Every year Ernst & Young performs audit procedures on the basis of the promissory note agreement to verify the corresponding financial information. The insights gained from these procedures are set down in a report on the actual findings on financial information in connection with the continuation of promissory notes. The report confirms that the requirements set down in the promissory note agreement were met in 2018.

During the year under review Repower continued to develop offerings in connection with electric vehicles in both Switzerland and Italy. By the end of 2018 the PLUG'N ROLL Powered by Repower electric vehicle charging

network already included around 190 charging points, 115 of which are located in Canton Graubünden. This is almost double the 100 charging points in place at the end of 2017. The network includes more than 4,300 registered electric vehicle drivers, 1,800 more than at the end of 2017. In 2018, PLUG'N ROLL came out with improved hard and software.

In Italy Repower has achieved a great deal of success with efforts to extend the RICARICA 101 charging network, which already had 265 stations by the end of the year under review, a year-on-year increase of 30 per cent. At the beginning of 2018 Repower Italy also launched an app showing all the available charging points on a specific route. There is now a single app displaying all the charging stations in Italy and abroad. The new app has got a very good response in the marketplace and close media coverage.



Corporate Governance

Governance

This section complies with the principles set down in the Swiss Code of Best Practice for Corporate Governance, and contains key information on corporate governance in the Repower Group. The information is also available on the www.repower.com/qovernance website.

BASIC PRINCIPLES

The principles of corporate governance are laid down in the articles of association and in the organisational regulations and related assignment of authority and responsibility (available at www.repower.com/governance). The board of directors and executive board regularly review these principles and revise them as and when required.

GROUP STRUCTURE AND SHAREHOLDERS

The Repower Group consists of Repower AG and its holdings. The registered office of Repower AG is in Brusio in Canton Graubünden, and its postal address is Via da Clalt 12, 7742 Poschiavo. Repower is a sales and service company operating in the energy business, with over 100 years of experience. Its key markets are Switzerland (including the origination business in Germany) and Italy. The group operates along the entire electricity value chain, from generation and trading to distribution and sales, and in the gas business. It also develops intelligent systems to help make the energy transition happen. Repower draws on its deep energy expertise to offer its services to other customers and deliver contracts for third parties. The Repower Group employs around 610 people. The operational group structure comprises four divisions – Service Provision, Market, Italy, and Finance & Services – plus three administrative units reporting direct to the CEO (see the diagram showing Repower's organisation as of 31 December 2018 further down on this page).

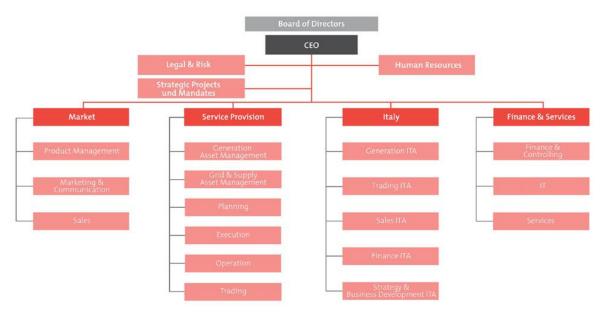
The Service Provision division encompasses Generation Asset Management, Grid and Supply Asset Management, Planning, Execution, Operations and Trading.

The Market division comprises the Product Management, Marketing & Communications and Sales units. The role of this division is to design, manage, market, distribute and sell services and products. Active key account management is in place for the energy utility customer segment. This division is also responsible for the sales business in Switzerland and Germany.

The Italy division is in charge of sales of electricity, natural gas and green power certificates to end-consumers and the operation and maintenance of generation facilities in Italy.

The Finance & Services division manages finance and controlling, IT and services.

The Human Resources, Legal & Risk and Strategic Projects & Mandates units report directly to the CEO.



Repower organisation from 31.12.2018

The individual operations are managed centrally by Repower AG and are not organised into separate legal structures. However, if management by Repower AG is deemed impossible or inefficient for legal, fiscal or regulatory reasons, or if new legal entities are added (for example through acquisition), management is handled by legally independent subsidiaries. An overview of shareholdings can be found here.

Repower AG registered shares are traded on Berner Kantonalbank's OTC-X platform. In addition, Repower shares are available on the Zürcher Kantonalbank and Lienhardt & Partner platforms.

Elektrizitätswerke des Kantons Zürich (EKZ) currently holds 29.83 per cent, Canton Graubünden 21.96 per cent, UBS Clean Energy Infrastructure KGK (UBS-CEIS) 18.88 per cent and Axpo Holding AG (Axpo) 12.69 per cent of the shares; together they thus hold 83.36 per cent of the voting rights. The anchor shareholders are committed to one another through a shareholders' agreement. As a core provision of this agreement, the parties agree that Repower AG shall operate as a private, independent, profit-oriented energy supply company based in Canton Graubünden managed according to business principles with broad-based activities including generation (hydropower) in Canton Graubünden and the core markets Switzerland and Italy. The shareholders' agreement also contains limitations on transferability as well as detailed provisions governing corporate governance.

No cross-shareholdings exist. The remaining 16.64 per cent of the unified registered shares are in free float.

CAPITAL STRUCTURE

The share capital of Repower AG (information on the share capital supplementary to the balance sheet is given in the "<u>Changes in consolidated equity</u>" section) consists of 7,390,968 registered shares (Swiss securities no. 32,009,699) each with a par value of CHF 1. Each registered share entitles the holder to one vote at the annual general meeting. The registered shares have a dividend entitlement. There are no preferential rights or restrictions on voting rights. No authorised or conditional capital exists. Repower AG has no outstanding dividend right certificates. Repower AG has issued no convertible bonds, options or other securities that entitle the holders to shares in Repower AG. Based on the stock exchange prices for the registered shares, the company had a market capitalisation of around CHF 569 million at the end of 2018.

BOARD OF DIRECTORS

MEMBERS

The members of the board of directors are listed in the "Members of the board of directors" section. No member of the board of directors of Repower AG performs operational management tasks for the company. Members of the board of directors do not sit on the executive board of Repower AG or on that of any other group company. In the three financial years preceding the year under review, no member of the board of directors was entrusted with any executive functions within the Repower Group. Some members of the board of directors perform executive functions for Elektrizitätswerke des Kantons Zürich, UBS Clean Energy Infrastructure KGK or Axpo Holding AG – all anchor shareholders – or their affiliated companies. Normal business relations exist with these companies.

ELECTION AND TERM OF OFFICE

The members of the board of directors are elected annually by the annual general meeting individually or together. The term of office ends with the completion of the next annual general meeting. Newly elected members complete the terms of office of their predecessors. The board of directors currently comprises seven members, the maximum permissible number under the articles of association. Re-election is possible. Under the terms of the organisational regulations, members of the board of directors must give up their seats on the board as a rule at the annual general meeting following the end of the year in which they reach age 70. The board of directors may make exceptions to this rule.

INTERNAL ORGANISATION

The board of directors determines its own internal organisation. It elects its chair, vice chair and secretary; the secretary need not be a member of the board of directors. There is also an audit committee and a personnel committee. Members of the committees are elected for the same term of office as the board of directors. The members of the audit and personnel committees are detailed in the "Members of the board of directors" section. These two committees prepare business for the board of directors and provide the board of directors with periodic reports on their activities in a suitable format. They do not have decisionmaking powers.

Together with the general secretariat and the CEO, the chair of the board of directors draws up the agenda for meetings of the board of directors. Members of the board of directors generally receive proposals relating to each agenda item eight days in advance of meetings. These proposals include background information as well as an evaluation and a motion by the executive board and by the committees. The board of directors meets at the invitation of the chair or, if the latter is not available, of the vice chair, as often as required to conduct its business, but at least twice a year. The board of directors generally meets at least once a quarter. The board of directors must be convened whenever one of its members or the CEO makes a written request to this effect, stating the reason.

The CEO and CFO generally attend every meeting of the board of directors. The other members of the executive board attend the meetings in order to explain the proposals. The board of directors basically constitutes a quorum if the majority of its members are present. The board of directors passes resolutions by a majority vote. The chair does not have a casting vote. Minutes are taken of the business and resolutions of the board of directors and are submitted to the board for approval at its next regular meeting.

The committees and the board of directors follow the same procedures in terms of convocation, procedure of the meetings and decisionmaking.

In the year under review the board of directors met nine times, and the committees eight times. Meetings of the bodies normally last half a day.

AUDIT COMMITTEE

The audit committee evaluates the efficacy of the external audit and the functional effectiveness of the risk management processes. It can engage the external auditor or other external advisors to perform special audits for the purpose of internal control. The audit committee also reviews the status of company compliance with various standards (annual compliance report). The committee inspects the individual and consolidated financial statements and the interim financial statements intended for publication; it discusses the financial statements with the CFO and, insofar as this is deemed necessary, with the head of the external auditors and the CEO. Finally, it also decides whether the individual and consolidated financial statements can be recommended to the board of directors for submission to the annual general meeting. It evaluates the services and fees of the external auditors and verifies their independence. It also determines whether the auditing role is compatible with any consulting mandates. The audit committee evaluates the overall financing of the company and individual financing measures, the company's medium and long-term cash planning, and its liquidity and working capital management. It also evaluates the budgets, long-term financial plans and the principles used to measure non-current assets.

PERSONNEL COMMITTEE

The personnel committee oversees on behalf of the board of directors the objectives and principles of personnel policy and obtains from the CEO information on the implementation of the principles of compensation and personnel policy. Once a year the personnel committee reviews a) the CEO's proposed appraisal of the members of the executive board (including compensation) and corresponding measures for the attention of the board of directors and b) the CEO's proposed objectives for the members of the executive board and submits them (including objectives and pay adjustments for the CEO) to the board of directors for approval. The personnel committee obtains from the CEO information on personnel development (including succession planning) at management level and the corresponding measures at executive level. It evaluates and discusses the company's and group companies' compensation quidelines and schemes and reviews their efficacy, attractiveness and competitiveness. The committee sets down the principles for selecting candidates for the executive board, oversees the selection procedure in line with these principles and evaluates, with the CEO, the candidates for the nominations to be made by the board of directors for membership of the executive board. The personnel committee prepares re-elections and new elections within the board of directors, taking account of the shareholder structure. It also reviews appropriate insurance policies for members of the board of directors and executive board, and proposes any necessary modifications to the board of directors.

ASSIGNMENT OF AUTHORITY AND RESPONSIBILITY TO THE BOARD OF DIRECTORS AND EXECUTIVE BOARD

Types of authority granted to the board of directors and the executive board are defined in the organisational regulations and the related assignment of authority and responsibility. The board of directors is responsible for the overall direction and strategic orientation of the Repower Group and for supervising the executive board. It reviews and determines on an annual basis the objectives and strategy of the Repower Group as well as the corporate policy in all sectors, and makes decisions regarding short- and long-term corporate planning. It also deals with the organisational structure, accounting structure, internal control system and financial planning, the appointment and discharge of the persons entrusted with management and representation (namely the CEO, deputy CEO and the other members of the executive board), preparation of the annual report, preparations for the annual general meeting and implementation of its resolutions, passing resolutions on capital increases and the resulting amendments to the articles of association, examining the qualifications of specially qualified auditors in the instances provided for under the law, and making decisions on compensation policy. The board of directors has delegated the entire operational management of the Repower Group to the CEO. The CEO has delegated certain management functions to the members of the executive board. Some types of business or transactions must be presented to the board of directors for a decision in accordance with the assignment of authority and responsibility (annex to the organisational <u>regulations</u>).

INFORMATION AND CONTROL INSTRUMENTS VIS-À-VIS THE EXECUTIVE BOARD

At each meeting of the board of directors, the CEO and the members of the executive board report on current business developments, important business transactions and the status of major projects. Aside from these meetings, any member of the board of directors may ask the CEO to provide information about the course of business and also, if the chair agrees, about individual transactions. Supervision and control of the executive board is handled by approving the annual planning and on the basis of detailed quarterly reporting comparing actual and target figures. Quarterly reporting includes data on the volumes of energy sold and procured, the income statement and balance sheet (including expected values for the most important key figures, namely energy sales, total operating revenue, operating income, profit, cash flow, capital expenditure, property, plant and equipment, total assets, equity, economic value added), energy trading risks (market risks and counterparty risks) and key projects. Important key figures on the Swiss and Italian markets, trading and the Corporate Centre also form part of the quarterly reporting. The Repower Group also does segment reporting in accordance with Swiss GAAP FER 31 (for more information, see the paragraph on segment <u>reporting</u>). The board of directors also receives quarterly progress reports and final performance reports on key projects, as well as – if specifically requested – status reports on individual business activities. Annual and long-term planning covers corporate objectives, key projects and financial planning. In addition there are risk management and auditors' reports to facilitate the assessment of management and the risk situation. The Repower Group has a risk management system which is described in detail in a policy issued by the board of directors. At the end of each year the board of directors defines the risk strategy for the following financial year. Significant risks must be brought to the attention of the board of directors at least once a year, with quarterly updates to advise the board of directors of any changes in these risks. The auditors draw up a comprehensive report once a year documenting the key findings of their audit.

REPOWER GROUP EXECUTIVE BOARD

Kurt Bobst

CEO (Chairman of the Executive Board of Repower Group) and Head of Market

Brigitte Krapf

CFO (Head of Finance & Services), Deputy CEO

Samuel Bontadelli

COO (Head of Service Provision)

Fabio Bocchiola

Head of Italy

The list in the "Executive board" section provides detailed information on members of the executive board (name, age, position, nationality, date of joining the company, professional background, and other activities and interests). No management tasks were transferred to third parties.

COMPENSATION, SHAREHOLDINGS AND LOANS

CONTENT OF COMPENSATION AND PROCEDURE FOR SETTING COMPENSATION

On 31 December 2018 the board of directors consisted only of non-executive members. Under the terms of the articles of association the board of directors sets the annual compensation paid to its members. The members of the board of directors receive compensation based on the work they have performed and their responsibilities in accordance with the remuneration rules. The board of directors was compensated in accordance with the remuneration rules of 21 June 2016. The compensation consists of a flat fee that already covers any out-of-pocket expenses. This compensation does not depend on the company's earnings.

The compensation paid to members of the executive board comprises a fixed and a variable component. The fixed component consists of the base salary, and can also contain other compensation components and benefits. Depending on achievement of operational targets, the variable component may amount to a maximum of 40 per cent of the annual base salary. The fixed and variable components are set on an annual basis by the personnel committee and approved by the board of directors. The fixed component is based on a proposal made by the CEO on the basis of the development of the group. The variable component depends on achievement of the Repower Group's financial targets and the member's personal performance targets. The bonus targets are weighted as follows: 40 per cent measured by profit and 40 per cent measured by economic value added (EVA). For each member of the executive board, between two and a maximum of four

personal performance objectives are set, which are likewise weighted 20 per cent to calculate the bonus.

The CEO submits his proposal for the variable components for each individual member to the personnel committee. The board of directors then makes the final decision. Personal performance is evaluated in a meeting with the CEO at the end of the reporting period on the basis of the objectives agreed at the beginning of the financial year. All compensation components are paid in cash. No external advisors were involved in designing the compensation system.

COMPENSATION PAID TO MEMBERS OF THE BOARD OF DIRECTORS

In the year under review the members of the board of directors received cash compensation in the amount of CHF 672,130 (prior year: CHF 704,176). Compensation breaks down in detail as follows:

			2018			2017	
	Member of the board of directors from/to	Gross	Employer contributions	Total compensation	Gross	Employer contributions	
CHF						·	
Total		657,954	14,176	672,130	690,000	14,176	704,176
Dr Monika Krüsi, Chairwoman ¹⁾	from 16.05.18	93,956	-	93,956	-	-	-
Peter Eugster, Vice Chairman ¹⁾	from 21.06.16	90,000	-	90,000	90,000	-	90,000
Dr Urs Rengel ¹⁾	from 21.06.16	90,000	-	90,000	90,000	-	90,000
Dr Martin Schmid	from 23.05.08	90,000	7,088	97,088	90,000	7,088	97,088
Claudio Lardi	from 04.05.11	90,000	7,088	97,088	90,000	7,088	97,088
Roland Leuenberger ¹⁾	from 21.06.16	90,000	-	90,000	90,000	-	90,000
Hansueli Sallenbach ¹⁾	from 16.05.18	56,374	-	56,374	-	-	-
Dr Pierin Vincenz, Chairman ¹⁾	until 16.05.18	23,750	-	23,750	150,000	-	150,000
Rolf W. Mathis ¹⁾	until 16.05.18	33,874	-	33,874	90,000	-	90,000

¹⁾ In accordance with the instructions of the members of the board of directors affected, the entire compensation is transferred to their employers.

COMPENSATION PAID TO MEMBERS OF THE EXECUTIVE BOARD

In the year under review the members of the executive board received cash compensation in the amount of CHF 2,433,655 (prior year CHF 2,687,287). Compensation breaks down in detail as follows:

			2018		
	Gross compensation (fixed)	Gross compensation (variable)	Employer contributions	Other benefits	Total compensation
CHF					
Total	1,403,426	516,460	513,769	-	2,433,655
Kurt Bobst, CEO	460,525	172,900	135,277	-	768,702
Other members of the executive board	942,901	343,560	378,492	-	1,664,953

			2017		
	Gross compensation (fixed)	Gross compensation (variable)	Employer contributions	Other benefits	Total compensation
CHF					
Total	1,507,522	579,250	600,515	-	2,687,287
Kurt Bobst, CEO	458,175	183,000	132,107	-	773,282
Other members of the executive board	1,049,347	396,250	468,408	-	1,914,005

SHAREHOLDERS' RIGHTS OF PARTICIPATION

Shareholders' rights to assets and participation are in accordance with the law and the articles of association. None of the provisions of the articles of association deviates from statutory provisions, with the exception of the placement of an item of business on the agenda of the annual general meeting. To do so, a shareholder or several shareholders must hold at least CHF 100,000 of share capital and submit a written request at least 50 days prior to the annual general meeting.

One shareholder or several shareholders who together hold at least 10 per cent of the share capital may request in writing that an extraordinary general meeting be convened, provided that the request states the proposals and the item of business. An ordinary general meeting of shareholders takes place every year, no more than six months after the end of the financial year.

Each shareholder may be represented at the annual general meeting by granting another shareholder authority in writing or by granting the independent proxy authority in writing or electronically. Each share entitles the holder to one vote at the annual general meeting.

AUDITOR

Since 2015, Ernst & Young AG, Zurich, Switzerland, has served as the statutory auditor and Group auditor appointed annually by the annual general meeting. The auditor in charge is Willy Hofstetter. Ernst & Young AG was paid a total fee of CHF 480 thousand for its auditing services for the Group in the 2018 financial year and CHF 10 thousand for other consulting services.

SUPERVISION AND CONTROL INSTRUMENTS VIS-À-VIS THE AUDITORS

The audit committee monitors the credentials, independence and performance of the auditor and its audit experts. It obtains information at least once a year from the audit managers and the executive board concerning the planning, execution and findings of the audit work. The audit committee asks the auditors to provide the audit plans and any proposals for improving internal controls. The auditors draw up for the board of directors a comprehensive report with findings on accounting practices, internal controls, the execution and results of the audit. The items and improvements discussed in the report are reviewed by the auditors in an interim audit and the results are presented to the audit committee. In 2018 representatives of the external auditor participated in three meetings of the audit committee.

INFORMATION POLICY

The Repower Group provides its shareholders, potential investors and other stakeholders with comprehensive, timely and regular information in the form of annual and semi-annual reports, at the annual press conference, analysts' meetings and the annual general meeting of shareholders. Important developments are communicated via news releases (link to request news releases by email: www.repower.com/subscribe-to-newsreleases). The website www.repower.com, which is regularly updated, serves as an additional source of information.



Corporate Governance

Board of directors*

MEMBERS OF THE BOARD OF DIRECTORS ARE ELECTED TO SERVE UNTIL THE 2019 ANNUAL GENERAL MEETING.



Dr Monika Krüsi (b. 1962)

Swiss and Italian citizen; PhD in business informatics, lic. oec. publ., University of Zurich Chair of the board of directors

Member of the board since 2018

PROFESSIONAL CAREER

PREVIOUS

- Associate partner at McKinsey & Company responsible for clients in the industrial and transport sectors, focusing on growth, innovation and repositioning (1991–2001)
- Partner at Venture Incubator Partners AG (2001–2003)

CURRENT

Partner at management consultant MKP Consulting AG (since 2003)

OTHER ACTIVITIES AND FUNCTIONS

POSITIONS ON BOARDS OF MAJOR CORPORATIONS, ORGANISATIONS AND FOUNDATIONS

- Chair of the board of directors of ACP Advanced Circuit Pursuit AG
- Member of the boards of directors of Burckhardt Compression AG, CP Pumpen AG, Energie 360°, Signal AG and Suhner AG
- Member of the board of Technopark Luzern



Peter Eugster (b. 1958)

Swiss citizen; EMBA, HWV degree in business and economics Vice-chairman of the board of directors, member of the audit committee of the board of directors

Member of the board since 2016

PROFESSIONAL CAREER

PREVIOUS

- Assistant in auditing and tax consulting at Füllemann & Dr. Rauber AG (1982–84)
- Accounting manager at Johnson Wax AG (1984–87)
- Controller at Sullana AG (1987–89)
- = Finance & HR director at Sullana AG (1989–97)
- Finance director at P.J. Carroll & Co. Ltd., Dublin (1997–2000)
- = CFO at Ascom Systec AG (2000-04)

CURRENT

CFO of Elektrizitätswerke des Kantons Zürich (since 2004)

OTHER ACTIVITIES AND FUNCTIONS

POSITIONS ON BOARDS OF MAJOR CORPORATIONS, ORGANISATIONS AND FOUNDATIONS

- Chairman of the boards of directors of Certum Sicherheit AG, EKZ Renewables AG and Enpuls AG
- Member of the board of directors of BSU Bank Genossenschaft and enersuisse AG
- Trustee of PKE Vorsorgestiftung Energie



Dr Urs Rengel (b. 1962)

Swiss citizen; Dr. sc. techn., Dipl. El. Ing. ETHZ, Executive MBA University of St. Gallen Chairman of the personnel committee of the board of directors

Member of the board since 2016

PROFESSIONAL CAREER

PREVIOUS

Brugg Kabel AG:

- Project manager and research assistant (1990–95)
- Head of development, head of test laboratories (1995–97)
- Head of development and high voltage accessories profit centre (1997–2000)

Elektrizitätswerke des Kantons Zürich:

- Head of grid and member of the extended executive board (2000–01)
- Head of energy distribution and member of the executive board (2001–03)

CURREN

CFO of Elektrizitätswerke des Kantons Zürich (since 2004)

OTHER ACTIVITIES AND FUNCTIONS

POSITIONS ON BOARDS OF MAJOR CORPORATIONS, ORGANISATIONS AND FOUNDATIONS

- Chairman of electrosuisse Association for Electrical Engineering, Power and Information Technologies
- Member of the management board of the Association of Swiss Electricity Companies (VSE)
- Member of the boards of directors of Kernkraftwerk Gösgen Däniken AG and Gruner AG



Dr Martin Schmid (b. 1969)

Swiss citizen; Dr. iur. HSG, lawyer Member of the audit committee of the board of directors

Member of the board since 2008

PROFESSIONAL CAREER

PREVIOUS

- Assistant at the Institute for Financial Science and Financial Law/IFF, University of St. Gallen, part-time positions with PricewaterhouseCoopers and part-time independent lawyer (1997–2002)
- Member of the cantonal executive council, head of the Department of Justice, Security and Health (2003– 08)
- Head of the Department of Finance and Municipalities (2008–11)

CURRENT

Lawyer with Kunz Schmid, lawyers and notaries, Chur

OTHER ACTIVITIES AND FUNCTIONS

POSITIONS ON BOARDS OF MAJOR CORPORATIONS, ORGANISATIONS AND FOUNDATIONS

- Chairman of the boards of directors of Engadiner Kraftwerke AG, Elettricità Industriale SA, Calanda Kies und Beton Gruppe
- Chairman of the Swiss Gas Industry Association (VSG) and Entwicklung Schweiz
- Chairman of the board of trustees and board of directors of the Cantonal Hospital of Graubünden
- Member of the boards of directors Fontavis AG, Swissgas AG, Siegfried AG and Swiss Life Holding AG

PERMANENT POSITIONS WITH IMPORTANT INTEREST GROUPS

Member of the executive committee of economiesuisse

OFFICIAL FUNCTIONS AND POLITICAL OFFICES

Member of the Swiss Council of States for Canton Graubünden



Claudio Lardi (b. 1955)

Swiss citizen; lic. iur., lawyer Member of the personnel committee of the board of directors

Member of the board since 2011

PROFESSIONAL CAREER

PREVIOUS

Member of the executive council of Canton Graubünden (1999–2010)

CURRENT

Lawyer

OTHER ACTIVITIES AND FUNCTIONS

POSITIONS ON BOARDS OF MAJOR CORPORATIONS, ORGANISATIONS AND FOUNDATIONS

Member of the board of directors of Oleodotto del Reno SA

PERMANENT POSITIONS WITH IMPORTANT INTEREST GROUPS

- Member for Switzerland of the Consulta Culturale Italia Svizzera
- Chairman of Caritas Graubünden
- Chairman of the board of education of the Education Centre for Health and Social Affairs, Chur
- Chairman of historic RhB



Roland Leuenberger (b. 1968)

Swiss citizen; lic. oec. publ.
Chairman of the audit committee of the board of directors

Member of the board since 2016

PROFESSIONAL CAREER

PREVIOUS

- Various management roles at UBS AG (1996–2003)
- UBS AG, head of finance & controlling, Wealth Management International (2004–06)
- = CEO of Co-Investor AG (2007-08)
- = Partner and member of the executive board of Fontavis AG (2011–18)

CHERENT

Partner and member of the executive board of EVU Partners AG (since 2010)

OTHER ACTIVITIES AND FUNCTIONS

POSITIONS ON BOARDS OF MAJOR CORPORATIONS, ORGANISATIONS AND FOUNDATIONS

- Chairman of the board of directors of EVU Partners AG
- Member of the boards of directors of UBS Clean Energy Infrastructure Switzerland AG and Hydroelectra
 AG



Hansueli Sallenbach (b. 1966)

Swiss citizen; lic. iur., lawyer, M.B.L.-HSG Member of the personnel committee of the board of directors

Member of the board since 2018

PROFESSIONAL CAREER

PREVIOUS

- Lawyer at a medium-sized law firm in Zurich (1997–2000)
- Head of legal at AEW Energie AG, head of the AEW services department (real estate, logistics and managing equity holdings), and deputy head of the AEW finance unit (2000–07)

CURRENT

 Head of legal/regulatory and compliance and secretary of the executive board of Axpo Holding AG (since 2007)

OTHER ACTIVITIES AND FUNCTIONS

POSITIONS ON BOARDS OF MAJOR CORPORATIONS, ORGANISATIONS AND FOUNDATIONS

 Member of the boards of directors of Centralschweizerische Kraftwerke AG (CKW), Axpo Suisse AG, Axpo Services AG, Axpo Hydro AG and Etrans AG

^{*} Details of mandates are correct as of 31 December 2018.



Corporate Governance

Executive management*



Kurt Bobst (b. 1965)

Swiss citizen; federally certified controller CEO since 2008 and Head of Market

PREVIOUS SENIOR POSITIONS

- Head of administration at SABAG Hägendorf (1985–92)
- Head of financial accounting at Atel (1992–95)
- Business consultant at PwC and A.T. Kearney (1995-2001)
- Head of management consulting at Pöyry, CEO of Pöyry Switzerland (2002–08)

POSITIONS ON BOARDS OF MAJOR CORPORATIONS, ORGANISATIONS AND FOUNDATIONS

- Vice chairman of the board of directors of Grischelectra AG
- Member of the boards of directors of Repartner Produktions AG and Enkom AG



Brigitte Krapf (b. 1981)

Swiss citizen; FH degree in business and economics/bachelor of science in business administration, MAS in corporate finance, CAS Swiss Certified Treasurer SCT®

Since 2014: Head of Treasury

Since 2017: member of the executive board and CFO (Head of Finance & Services)

Since 2018: Deputy CEO

PREVIOUS SENIOR POSITIONS

- Various roles at UBS AG (1997-2003)
- Clerk, St. Gallen cantonal unemployment bureau (2003–07)
- (Junior) corporate client advisor at UBS AG (St. Gallen, Zurich, New York and Chur) (2007–14)

POSITIONS ON BOARDS OF MAJOR CORPORATIONS, ORGANISATIONS AND FOUNDATIONS

Vice-chairwoman of the board of directors of Swibi AG



Samuel Bontadelli (b. 1979)

Swiss citizen; degree in electrical engineering, Executive MBA

Since 2003: Asset Management, Transmission Since 2007: Head of Generation, Switzerland

Since 2011: Head of Trading

Since 2018 member of the executive board and COO

(Head of Service Provision)

POSITIONS ON BOARDS OF MAJOR CORPORATIONS, ORGANISATIONS AND FOUNDATIONS

- Chairman of the board of directors of Repartner Produktions AG
- Member of the boards of directors of tiko Energy Solutions AG, AKEB and EL.IT.E S.p.a
- Managing director of Mera S.r.l
- Member of various operating, financial and technical committees at Swiss partner plants



Fabio Bocchiola (b. 1964)

Italian citizen; diploma in business administration, piano diploma from the conservatory in Brescia

Since 2002: Rezia Energia Italia S.p.A. (now Repower Italia S.p.A.) Since 2010: member of the executive board, Head of Italy

PREVIOUS SENIOR POSITIONS

- DALKIA, regional manager, Central and Southern Italy, with one year's experience in France (1990–95)
- ASTER, assistant operations manager (1995–96)
- EDISON, key account manager (1996-99)
- EnBW, head of sales (2000-02)

PERMANENT POSITIONS WITH IMPORTANT INTEREST GROUPS

- President of ConTe Cooperativa Sociale
- Member of the Energia Concorrente Committee
- Member of the committee of the Swiss Chamber of Commerce in Italy

^{*} Details of mandates are correct as of 31 December 2018.



Consolidated Financial Statements of the Repower Group

Comments on the consolidated financial statements

OPERATING INCOME CONFIRMED AT PRIOR-YEAR LEVEL THANKS TO MORE STABLE MARKET ENVIRONMENT

GRATIFYING RESULTS THANKS TO HIGHER MARKET PRICES AND SUCCESSFUL EXPLOITATION OF MARKET OPPORTUNITIES – BASIC BUSINESS SUPPORTIVE – MARKET ITALY'S EARNINGS CONTRIBUTION EXCEEDS EXPECTATIONS

With 2018 earnings well above expectations, Repower managed to confirm the prior-year levels. From spring 2018 the energy market saw a recovery in prices accompanied by a high degree of volatility. Repower was able to profitably exploit this more encouraging situation by capitalising on its long position and skilfully positioning itself in the market. Also worthy of mention are the continued stability and support provided by earnings from energy supply and revenues from contracts for third parties. In Italy Repower was able to increase the volumes of electricity and gas sold as budgeted. The revenues generated by marketing energy from the Teverola plant on the day-ahead and balancing energy market made a much greater contribution to earnings than anticipated.

The 2018 financial year ended with earnings before interest and tax (EBIT) of CHF 35 million. Income before income taxes came to CHF 19 million, with annual profit for the year also CHF 16 million.

As in the previous period, there are no notable exceptional items to report for the 2018 financial year. The comments on Repower Group's 2018 financial results below, including the prior-year comparisons, thus refer entirely to the results stated under Swiss GAAP FER.

At CHF 2,074 million, Repower Group net sales from goods and services were up 13 per cent year on year (prior year: CHF 1,835 million). Sales improved in Switzerland (primarily energy trading) and Italian (an increase in volumes of energy sold). The fact that the average euro exchange rate was around 4 per cent higher than the previous year also resulted in higher sales in Swiss francs, the reporting currency. Gross energy margin improved, up CHF 15 million from CHF 208 million to CHF 223 million. Major factors in this were the gratifying results from energy trading in Switzerland mentioned above and the very efficient deployment of the Teverola power plant on the balancing energy market in response to market demand, despite downtime during the year.

Operating expenses (without energy procurement) declined by around CHF 14 million year on year to CHF 178 million (from CHF 163 million the year before). Owing to consistent implementation of Repower's strategy and efforts to build up certain areas, for the first time since 2013 there has been an increase in personnel expenses (up CHF 5 million). An overall increase in operating expenses (up CHF 9 million) was due to expenses in connection with the development of new products, setting up IT systems, and efforts to grow sales in Italy. While there was a decline in concession charges (down CHF 1 million), there was an increase in

the cost of materials and third-party services (up CHF 1 million year on year), the latter primarily due to greater expense in connection with the maintenance of Repower's own assets.

Scheduled depreciation/amortisation came in at CHF 47 million for 2018, up CHF 1 million on the previous year. This increase is due to the acquisition of a portfolio of renewable generation assets in Italy (Repower Renewable). As was the case the prior year, the year under review saw neither impairment losses nor gains nor reversals.

Repower Group posted earnings before interest and taxes (EBIT) of CHF 35 million, around 5 per cent higher than the CHF 34 million recorded the previous year.

There was a very slight decline in financial earnings, with a loss of CHF 16 million versus a loss of CHF 14 million the previous year. Unlike the previous year, currency losses of CHF 9 million were recorded in 2018, although they were to a large extent neutralised by currency hedging transactions. The year under review saw a reduction in financial liabilities from CHF 10 million in 2017 to CHF 9 million in 2018. A due loan of CHF 25 million and part (CHF 19 million) of the outstanding bond were repaid during the 2018 financial year.

Repower posted group earnings of CHF 16 million for 2018. It is gratifying to note that this confirmed a trend reversal to positive results.

A significant increase in tangible assets (up CHF 92 million) was due primarily to the acquisition of the renewable generation assets in Italy. Year-on-year growth in inventories (up CHF 16 million) was the result of higher volumes of and higher prices for gas. The decline in financial assets (down CHF 17 million) was due to the reclassification of maturing fixed-term deposits. The addition of Repower Renewable to the scope of consolidation in Italy resulted in CHF 85 million in new financial liabilities.

OUTLOOK

With major changes in the regulatory and political framework set to continue, Repower does not expect the situation for the energy industry to stabilise significantly in the years to come. Despite greater volatility, Repower expects the positive development in energy prices to continue. On the basis of a strong core business it will be able to drive ahead implementation of its formulated strategy of systematically focusing on sales and services. In Italy the plan is to continue to build on the solid position in sales and penetrate a new customer segment. Parallel to this Repower intends to continue expanding its portfolio of renewable generation assets. Overall Repower believes its growth prospects are intact. For 2019 Repower anticipates operating results higher than 2018 levels.

Consolidated income statement

		2018	2017
CHF thousand			_
	Note		
Net sales from goods and services	1	2,073,879	1,835,469
Own costs capitalised	2	6,946	6,014
Change in inventory of sales orders	3	1,052	-707
Other operating income	4	8,137	5,963
Total operating revenue		2,090,014	1,846,739
Share of earnings from associates and joint ventures	5	-3,936	-3,406
Energy procurement	6	-1,826,488	-1,600,944
Concession fees	7	-16,974	-17,831
Personnel expenses	8	-73,160	-67,977
Materials and third party services	9	-31,948	-30,847
Other operating expenses	10	-55,543	-46,573
Earnings before interest, taxes, depreciation and amortisation (EBITDA)		81,965	79,161
Depreciation and value adjustments of tangible assets	11	-43,459	-41,724
Amortisation and value adjustments of intangible assets	12	-3,133	-3,658
Earnings before interest and taxes (EBIT)		35,373	33,779
Financial income	13	9,372	21,431
Financial expenses	13	-25,548	-35,574
Earnings before taxes		19,197	19,636
Income taxes	14	-2,875	363
Group earnings		16,322	19,999
Share of group earnings attributable			
to Repower shareholders		13,893	17,632
Share of group earnings attributable to minorities		2,429	2,367
Share of group earnings attributable			
to Repower shareholders per registered share (in CHF) *		1.88	2.39
Average number of registered shares in circulation		7,390,755	7,390,309
			-

^{*} The undiluted group earnings are calculated on the basis of the weighted average number of shares. There are no factors resulting in a dilution of earnings per share.

Consolidated balance sheet

		31.12.2018	31.12.2017
CHF thousand			_
	Note		
Assets			
Tangible assets	15	836,677	745,166
Intangible assets	16	12,088	10,588
Investments in associates and joint ventures	17	3,945	3,632
Financial assets	18	45,440	62,783
Deferred tax assets	19	37,810	34,141
Non-current assets		935,960	856,310
Inventories	20	40,302	24,745
Trade accounts receivable	21	324,354	382,940
Other receivables	22	26,150	32,513
Prepaid expenses and accrued income	23	3,674	2,876
Securities	24	63,684	20,530
Positive replacement values of held for trading positions	25	162,117	108,028
Cash and cash equivalents	26	316,314	394,479
Current assets		936,595	966,111
Total assets		1,872,555	1,822,421

		31.12.2018	31.12.2017
CHF thousand			
	Note		
Liabilities and shareholders' equity			
Share capital		7,391	7,391
Treasury shares		-22	-15
Capital reserves		202,008	202,004
Retained earnings (including group earnings)		515,174	511,625
Accumulated translation differences		1,408	5,498
Shareholders' equity excluding minorities		725,959	726,503
Minorities		80,983	42,953
Shareholders' equity		806,942	769,456
Non-current provisions	27	16,033	19,537
Deferred tax liabilities	28	24,243	21,368
Non-current financial liabilities	29	430,281	378,452
Other non-current liabilities	30	63,500	63,081
Non-current liabilities		534,057	482,438
Current financial liabilities	29	11,437	40,151
Negative replacement values of held for trading positions	25	150,277	107,153
Current provisions	27	32	259
Trade accounts payable	31	323,990	380,401
Other current liabilities	32	29,109	26,102
Deferred income and accrued expenses	33	16,711	16,461
Current liabilities		531,556	570,527
Liabilities		1,065,613	1,052,965
Total liabilities and shareholders' equity		1,872,555	1,822,421

Changes in consolidated shareholders' equity

	Share capital	Treasury shares	Capital reserves		Accu- mulated translation differences	Shareholders' equity excluding minorities	Minorities	Total share- holders' equity
CHF thousand								
Equity at 1 January 2017	7,391	-21	201,998	491,169	-649	699,888	37,047	736,935
Group earnings				17,632		17,632	2,367	19,999
Effect of currency translation					6,134	6,134	1,183	7,317
Dividends						_	-552	-552
Purchase/sale of treasury shares		6	6			12		12
Changes in consolidation				-19	19	-	-	-
Purchase/sale of minorities				2,843	-6	2,837	2,908	5,745
Equity at 31 December 2017	7,391	-15	202,004	511,625	5,498	726,503	42,953	769,456
	Share capital	Treasury shares	Capital reserves		Accu- mulated translation differences	Shareholders' equity excluding minorities	Minorities	Total share- holders' equity
CHF thousand								
Equity at 1 January 2018	7,391	-15	202,004	511,625	5,498	726,503	42,953	769,456
Group earnings				13,893		13,893	2,429	16,322
Effect of currency translation					-4,090	-4,090	-194	-4,284
Dividends						-	-1,065	-1,065
Purchase/sale of treasury shares		-7	4			-3		-3
Changes in consolidation				-10,344		-10,344	36,860	26,516
Equity at 31 December 2018	7,391	-22	202,008	515,174	1,408	725,959	80,983	806,942

The share capital consists of 7,390,968 fully paid-up registered shares, each with a nominal value of CHF 1.00.

Consolidated cash flow statement

		2018	2017
CHF thousand			
	Note		
Group earnings		16,322	19,999
Income taxes	14	2,875	-363
Share of earnings from associates and joint ventures	5	3,936	3,406
Dividends from associates and joint ventures	17	1	-
Net financial income	13	16,176	14,143
Depreciation/amortisation, impairment and reversal of impairment of tangible			
and intangible assets	11/12	46,592	45,382
Gain/loss on the disposals of tangible and intangible assets		312	-1,402
Change in non-current provisions (without interest)		-6,056	-2,448
Change in replacement values of held for trading positions		-10,944	4,779
Other non-cash income and expenses		-1,896	1,979
Other financial cash outflow and inflow		-7,238	-13,378
Funds from Operations (FFO)		60,080	72,097
Changes			
Inventory		-16,406	-7,559
Trade accounts receivable		54,182	-47,248
Other receivables (without income taxes)		8,031	14,531
Prepaid expenses and accrued income		-988	672
Current provisions		-223	225
Trade accounts payable		-50,229	11,474
Other current liabilities (without taxes)		1,419	-1,087
Deferred income and accrued expenses		33	-1,970
Income taxes paid		-918	1,506
Cash flow from operating activities		54,981	42,641

		2018	2017
CHF thousand			
	Note		
Additions of tangible assets	15	-28,071	-23,766
Disposals of tangible assets		833	13,309
Additions of current and non-current financial assets		-115,660	-120,550
Disposals of current and non-current financial assets		90,092	70,778
Additions of intangible assets	16	-3,848	-3,101
Payments for additions of group companies		-8,223	-
Disposals of group companies (less cash and cash equivalents disposed of)		-	4,612
Dividends received from third parties		224	303
Interest received		276	281
Cash flow from investing activities		-64,377	-58,134
Increase in financial liabilities		-	115,128
Repayment of financial liabilities		-51,317	-34,504
Dividend payments		-1,065	-552
Purchase/sale of treasury shares		-3	12
Sale of minorities		-	5,745
Interest paid		-9,526	-8,258
Cash flow from financing activities		-61,911	77,571
Effect of currency translation		-6,858	14,230
Change in cash and cash equivalents		-78,165	76,308
Cash and cash equivalents at 1 January		394,479	318,171
		·	
Cash and cash equivalents at 31 December	26	316,314	394,479

Payments of CHF 8,223 thousand for investments in group companies in 2018 relate to the acquisition of Elettrostudio Energia S.p.A., made by way of a cash payment and a contribution of existing group companies (see the "Additions to the scope of consolidation" section).

Payments of CHF 4,612 thousand received from disposals of group companies in the 2017 financial year relate to a payment on account received on an adjustment in the purchase price for Repower's high-voltage grid, which was transferred to Swissgrid in 2013. The payment on account received was classified as a liability.

Notes to the consolidated financial statements: principles

1 ACCOUNTING AND VALUATION PRINCIPLES

GENERAL INFORMATION

Repower Group prepares its financial statements in accordance with the entire Accounting and Reporting Recommendations (Swiss GAAP FER), providing a true and fair view of the assets, liabilities, financial position and profit or loss of the Repower Group.

The presentation of the derivation of cash flow was revised versus the prior year. Instead of the subtotal for cash flow from operating activities before change in net current assets, the key performance indicator (KPI) funds from operations (FFO) is stated as a subtotal. FFO is defined as cash flow from operating activities before change in net current assets and income taxes paid.

In individual cases roundings can mean that figures in this report do not add up to the exact total specified, and that the specified percentages do not exactly result from the stated figures.

2 CONSOLIDATION

SCOPE OF CONSOLIDATION

The present consolidated financial statements encompass the financial statements of Repower AG and all investments where Repower holds, directly or indirectly, more than 50 per cent of the votes or can exercise control in some other way. These investments are fully consolidated. Associated organisations and joint ventures are included in the financial statements in accordance with the equity method.

OVERVIEW OF SUBSIDIARIES, ASSOCIATES AND JOINT VENTURES

Issued capital in Holding Holding Head office Currency thousands 31.12.2018 31.12.2017 Method 1) Company Repower AG Brusio CHF 7,391 F 49.00% F Ovra electrica Ferrera SA Trun CHF 3,000 49.00% SWIBI AG F Landquart CHF 500 76.58% 76.58% F Alvezza SA in Liquidation CHF 500 62.00% 62.00% Disentis Lagobianco SA Poschiavo CHF 1,000 100.00% 100.00% F Repartner Produktions AG CHF 20,000 51.00% 51.00% F Poschiavo Repower Deutschland GmbH Dortmund EUR 11,525 100.00% 100.00% F F EUR 51.00% 51.00% Repartner Wind GmbH Dortmund 25 F EUR 2,000 100.00% 100.00% Repower Italia S.p.A. Milan EUR 100.00% F Repower Vendita Italia S.p.A. Milan 4,000 100.00% F SET S.p.A. Milan EUR 120 61.00% 61.00% Energia Sud S.r.l. EUR F Milan 1,500 100.00% 100.00% SEA S.p.A. Milan EUR 120 65.00% 100.00% F REC S.r.l. F Milan EUR 65.00% 100.00% 10 MERA S.r.l. Milan EUR 100 100.00% 100.00% F F Immobiliare Saline S.r.l. Milan EUR 10 100.00% 100.00% REV S.r.l. Milan EUR 10 100.00% 100.00% F Repower Renewable S.p.A. 2) Venice EUR 66,736 65.00% 0.00% F Impianto Eolico Pian dei Corsi S.r.l. 2) EUR 37.38% 0.00% F Venice 200 ESE Cerignola S.r.l. 2) F EUR Venice 100 65.00% 0.00% RES S.r.l. 2) F 150 EUR 65.00% 0.00% Venice Cramet Energie S.r.l. 2) Venice EUR 20 65.00% 0.00% F ESE Terlizzi S.r.l.²⁾ Venice EUR 20 65.00% 0.00% F ESE Salento S.r.l. 2) EUR 10 61.75% 0.00% F Venice Elettrosud Rinnovabili S.r.l. 2) F Venice EUR 10 65.00% 0.00% Quinta Energia S.r.l. 2) F EUR 50 65.00% 0.00% Erice ESE Armo S.r.l. 2) EUR F Venice 30 65.00% 0.00% ESE Nurra S.r.l. 2) F Venice EUR 200 33.15% 0.00% ESE Castelquqlielmo S.r.l. 2) EUR F Venice 30 65.00% 0.00% Compagnia Energie Rinnovabili S.r.l. 2) Venice EUR 100 65.00% 0.00% F Parco Eolico Buseto S.p.A. 2) EUR 65.00% F Erice 500 0.00% ERA S.c.ar.l²⁾ EUR F Venice 30 64.99% 0.00% ESE Apricena S.r.l. 2) F EUR 30 65.00% 0.00% Venice EL.IT.E. S.p.A. Milan **EUR** 3,889 46.55% 46.55% Е EUR 39.00% 39.00% Aerochetto S.r.l. Catania 2,000 Е tiko Energy Solutions AG 3) Ittingen CHF 13,342 35.00% 35.00% Е Kraftwerk Morteratsch AG 4) CHF 500 10.00% 10.00% Е Pontresina Grischelectra AG 5) Е Chur CHF 1,000 11.00% 11.00% Terra di Conte S.r.l. 2)

Lucera

EUR

10

32.50%

0.00%

Ε

All subsidiaries, associates and joint ventures with the exception of Grischelectra AG, which closes its accounts on 30 September, close their accounts at the end of the calendar year.

¹⁾ Key: F Fully consolidated, E Equity Method

²⁾ Company acquired in 2018.

³⁾ Swisscom Energy Solutions AG was renamed tiko Energy Solutions AG.

⁴⁾ Repower AG holds 10% of the share capital and 35.7% of the voting rights of Kraftwerk Morteratsch AG.

⁵⁾ Only 20 percent of the issued capital has been paid in.

Ovra electrica Ferrera SA, Trun, is a power plant company in which the local municipality holds a 51 per cent stake. Repower bears full operating responsibility for this company and sells 100 per cent of the energy generated on the market. Repower thus exercises overall control and Ovra electrica Ferrera SA is fully consolidated.

In contrast to the share capital held, Repower exercises 30 per cent of the votes in Grischelectra AG and on the basis of contractual arrangements controls Grischelectra AG in conjunction with Canton Graubünden. Grischelectra AG is a joint venture.

Under the contractual arrangements governing the interest in Kraftwerk Morteratsch AG, all relevant decisions must be made unanimously. Kraftwerk Morteratsch AG is a joint venture.

The direct shareholdings in Impianto Eolico Pian dei Corsi S.r.l. and ESE Nurra S.r.l., acquired in 2018, come to 57.5 and 51.0 per cent respectively. These are subsidiaries.

The direct shareholding in Terra di Conte S.r.l., added to the scope of consolidation in 2018, comes to 50 per cent. This is a joint venture.

Additions to the scope of consolidation

Repower acquired an interest of 65 per cent in Elettrostudio Energia S.p.A. and its holdings in hydro-, solar and wind power assets by way of a contribution of the existing group companies SEA S.p.A. and REC S.r.l. and a cash payment. Repower has controlled Elettrostudio Energia S.p.A. and included it in the scope of consolidation since 5 December 2018.

The companies added to the scope of consolidation can be seen in the "Overview of subsidiaries, associates and joint ventures". Elettrostudio Energia S.p.A. has already been renamed Repower Renewable S.p.A.

SEA S.p.A. and REC S.r.l. are still Balanced at the previous consolidated carrying amounts.

The table below summarises the material amounts booked for assets and liabilities acquired on the date of acquisition, plus the purchase price and goodwill resulting from the acquisition.

CHF thousand		
	Note	
Tangible assets	15	115,068
Investments in associates and joint ventures	17	267
Financial assets and securities	18, 24	3,030
Deferred tax assets	19	733
Inventories	20	12
Trade accounts receivable	21	4,564
Other receivables	22	4,098
Prepaid expenses and accrued income	23	611
Cash and cash equivalents	26	6,185
Current and non-current provisions	27	-1,676
Current and non-current financial liabilities	29	-87,367
Trade accounts payable	31	-3,364
Other current liabilities	32	-1,039
Deferred income and accrued expenses	33	-1,160
Book value SEA S.p.A. and REC S.r.l.		29,555
Share attributable to minorities		-26,516
Total net assets		43,001
Goodwill	16	962
Book value SEA S.p.A. and REC S.r.l.		-29,555
Cash consideration paied		14,408
Acquired cash and cash equivalents		-6,185
Cash out flow from acquisition		8,223

The balances presented include estimates whose influencing factors may not have been known at the date of acquisition. This business combination was recognised for the first time at the end of the reporting period on the basis of provisional figures. If new information emerges on the facts and circumstances that pertained at the time of acquisition, this may lead to adjustments to the provisional figures and the recognition of additional assets and liabilities within the valuation period.

The goodwill was capitalised as intangible assets and will be amortised over a period of five years.

Changes in the ownership interests without loss of control

In connection with the acquisition in the 2018 financial year mentioned above, the group's interest in SEA S.p.A. and REC S.r.l. has declined to 65 per cent.

In the 2017 financial year Repower sold another 6 per cent of its interest in Repartner Produktions AG to the shareholder EKZ. The cash inflow of CHF 5,721 thousand is offset against minority interests of CHF 2,902 thousand. The difference of CHF 2,819 thousand was allocated to the majority shareholder's capital. Repower likewise sold 0.1 per cent of its interest in Swibi AG. Minority interests of CHF 6 thousand are offset against sales proceeds of CHF 24 thousand. The difference of CHF 18 thousand was allocated to the equity of the majority shareholder.

Consequences of the loss of subsidiary control

No companies were deconsolidated in 2018.

In 2017 the companies Elbe Beteiligungs AG in Liquidation, Energia Eolica Pontremoli S.r.l., Repower Trading Česká republika s.r.o. v likvidaci, S.C. Repower Vanzari Romania S.R.L., Repower Serbia d.o.o. - u likvidaciji and Repower Hrvatska d.o.o. u likvidaciji were wound up. Translation losses of CHF 19 thousand from accumulated translation differences were reclassified directly to retained earnings.

Consolidation method

Capital consolidation is done in accordance with the purchase method. When an entity is purchased its assets and liabilities as of the date of acquisition are revalued in accordance with uniform group principles. Any remaining goodwill (the difference between the purchase price and the share of equity) is capitalised and amortised over five years or a maximum of 20 years. Assets and liabilities and income and expenses at fully consolidated entities are integrated in their entirety in the consolidated financial statements. Minority interests in the equity and minority interests in the profits of fully consolidated entities are stated separately.

Intragroup receivables and liabilities, income and expenses and investments are netted out and interim gains eliminated. Investments in associates and joint ventures are accounted for using the equity method.

Conversion of foreign currencies

Each group company determines the functional currency in which it draws up its individual financial statements. Company financial statements in foreign currencies are converted as follows: assets and liabilities at the closing rate on the balance sheet date, equity at historical rates. The income and cash flow statements are converted at the average rate for the year. The resulting translation differences are recognised directly in equity. On the disposal of entities the translation differences attributable to them are reclassified in the consolidated statement of changes in equity from accumulated translation differences to retained earnings.

Foreign currency transactions contained in the individual financial statements of consolidated entities are converted at the relevant daily rate, and foreign currency balances are converted on the closing date at the closing rate on the balance sheet date. The resulting differences in rates are recognised in profit or loss.

The following exchange rates were used for the most important foreign currency:

		Closing exc	hange rate	Average exc	hange rate
Currency	Unit	31.12.2018	31.12.2017	2018	2017
EUR	1	1.12690	1.17020	1.15463	1.11194

Cash flow statement

The cash and cash equivalents fund forms the basis of the consolidated cash flow statement. Cash flow from operating activities is calculated by the indirect method.

3 VALUATION PRINCIPLES

Tangible assets

Tangible assets are initially recognised at the lower of cost (acquisition or manufacturing cost). Repower capitalises borrowing costs if construction takes more than one year and it is a major investment project. For the purposes of subsequent measurement, Repower does scheduled straight-line amortisation over the expected useful life. Estimated useful lives are calculated in accordance with the recommendations of the Association of Swiss Electricity Companies and are within the following ranges for each category:

Useful life
20 – 80 years depending on the type of facility
15 – 40 years
Indefinite
30 – 60 years
3 – 20 years
Reclassification to the corresponding category when available for use; any impairments are recognised immediately

Intangible assets

Intangible assets are initially recognised at the lower of cost (acquisition or manufacturing cost). Provided the prerequisites for capitalisation are met, intangible assets generated internally are capitalised. Amortisation is done on a straight-line basis. The estimated useful lives for the individual categories are within the following ranges:

Category	Useful life
Goodwill	5 - 20 years
Other intangible assets	3 - 5 years

The useful lives of concession rights and rights of use are determined by the relevant contractual provisions.

Impairment

Assets are tested for impairment on every balance sheet date. If there is evidence of impairment, an impairment test is carried out to calculate the recoverable value. The recoverable value is the higher of net selling price and value in use. If the carrying amount exceeds the recoverable value, an adjustment is made in the income statement by way of unscheduled amortisation. If there is a material improvement in the facts considered in the course of calculating the recoverable value, an impairment recognised in earlier reporting periods will be fully or partially reversed in the income statement, with the exception of goodwill.

Investments in associates and joint ventures

Investments in associates and joint ventures are recognised using the equity method.

Financial assets

Financial assets comprise securities and loans extended for the purposes of long-term investment, and derivatives. Non-current securities and loans are recognised at cost less any impairment. Derivatives are recognised at current values.

Deferred taxes

Deferred taxes are calculated on the basis of balance sheet temporary differences. Temporary differences between the values of balance sheet positions determined in accordance with Swiss GAAP FER principles and those determined in accordance with tax law form the basis for recognising deferred income tax assets and liabilities. Given the uncertainty involved in offsetting loss carryforwards against future earnings, deferred taxes are not capitalised.

Inventory

Inventories are goods used in the regular course of business for the purposes of disposal, manufacturing goods or providing services. They are initially recognised at the lower of cost (acquisition or manufacturing cost). The closing inventory is valued at the lower of average cost or net market price. Settlement discounts received are recognised as financial income.

Work in progress comprises goods and services not yet transferred. Smaller contracts are measured at acquisition or production cost, comprising all expenses actually incurred to bring orders to their current status (completed contract method). Large contracts are recognised as per Swiss GAAP FER 22 as long-term contracts according to the percentage-of-completion method if the respective preconditions are met. The percentage of completion is calculated for each contract using the cost-to-cost method.

Receivables from goods and services

Receivables from goods and services comprise receivables from business activities where the delivery or service has already been fulfilled but the counterperformance or debt has not been fulfilled. Receivables are measured at nominal value taking due account of necessary impairment.

Other receivables

This item comprises all other current receivables. They are measured at nominal value taking due account of necessary impairment.

Prepaid expenses and accrued income/deferred income and accrued expenses

Prepaid expenses and accrued income/deferred income and accrued expenses are designed to ensure that assets and liabilities at the balance sheet date are presented correctly and that income and expense are recognised on an accrual basis in the income statement.

Securities

Securities comprise shares, bonds and fund units as well as derivatives and short-term investments. Both initial and subsequent measurement is done at current values. If no current value is available, non-current securities are valued no higher than their acquisition costs less any impairments.

Replacement values for held-for-trading positions

Contracts in the form of forward transactions (forwards and futures) conducted with the intention of achieving a trading profit or margin are treated as derivative financial instruments and recognised as held-fortrading positions or replacement values. On the balance sheet date, all open derivative financial instruments from energy trading transactions are measured at fair value through profit or loss, and the positive and negative replacement values are recognised under assets and liabilities. Positive replacement values represent receivables. Negative replacement values represent liabilities. The replacement value is the difference in price compared to the closing price.

The open contracts are measured on the basis of market data from electricity exchanges (e.g. EEX Leipzig). For contracts for which no liquid market exists, measurement is based on a valuation model.

Current transactions are offset at positive and negative replacement value if the respective contract terms provide for this and the intention to offset exists and is legally permitted.

Realised and unrealised income from held-for-trading positions is recognised as net sales from goods and services.

Cash and cash equivalents

The cash and cash equivalents item comprises cash, sight deposits at banks and other financial institutions (e.g. PostFinance) and cash equivalents, provided they are held as a cash reserve, are highly liquid and convertible to cash at short notice, and are subject to only negligible fluctuations in value. Cash equivalents have a maximum residual term to maturity at the balance sheet date. Fixed-term deposits callable at short notice with an agreed term of more than 90 days are likewise deemed to be cash equivalents, provided that on the balance sheet date they are available for payment purposes by termination within 90 days.

Provisions

A provision is a probable liability on the basis of an event before the balance sheet date; the amount of the liability and/or the date on which it will fall due is uncertain but can be estimated. Provisions are recognised for actual and statutory obligations and for impending risks and losses. Existing provisions are remeasured on every balance sheet date. Provisions are divided into current provisions (due within 12 months) and non-current provisions (due after 12 months). If there is a material time factor involved, the provision is discounted.

Financial liabilities

Financial liabilities comprise both financing activities and derivatives, and are recognised at nominal or current values. Any differences between the acquisition cost and the redemption value of bonds or registered bonds are amortised on a straight-line basis over the term of the instruments. Interest accrued but not yet charged is accrued and recognised as deferred income and accrued expenses on the balance sheet date. Depending on the term, it is recognised under non-current or current financial liabilities.

Other non-current liabilities

Other non-current liabilities comprise all liabilities not belonging to the other categories that are not due within 12 months after the balance sheet date. In particular, under this item Repower recognises received connection fees and grid cost contributions, which are charged to profit or loss over a period of 35 years.

Liabilities from goods and services

Payables from goods and services are current liabilities with a remaining term of less than 12 months arising from deliveries, work performances, services, lease agreements, etc.). They are recognised at nominal values.

Other current liabilities

This item comprises all other current liabilities that cannot be assigned to payables from goods and services. They are recognised at nominal values.

Pension provisions

On the balance sheet date, employees of Repower in Switzerland were members of the PKE Vorsorgestiftung Energie pension fund. This is a legally independent pension fund operating as a defined contribution plan in accordance with the Federal Law on Occupational Pensions for Old Age, Survivors and Disability (BVG). Pension benefit obligations are measured and recognised in accordance with Swiss GAAP FER 16. The economic impacts of pension institutions on the entity are either economic benefits or economic obligations. Economic benefits and economic obligations are evaluated at the balance sheet date and recognised in the entity's financial statements. Employer contribution reserves are recognised at nominal or present value as financial assets.

A peculiarity of Italian law is the payment of severance pay. This corresponds to around one month's pay for every year of employment, and must be paid in all cases when an employment relationship is terminated. The provision for this obligation is calculated according to a recognised method specific to the country, and the change is recognised in personnel expenses.

Cash flow hedges

Derivative transactions entered into for the purpose of hedging cash flows with a high probability of occurrence are not recorded on the balance sheet, but are disclosed in the notes.

Leases

A lease is an agreement whereby certain goods are ceded for the use of the lessee in return for a payment. A distinction is made between finance and operating leases. A finance lease is defined as a lease that transfers all material risks and rewards of ownership to the lessee. Otherwise the lease is deemed to be an operating lease. The components of a finance lease are recognised as tangible assets and financial liabilities. Lease instalments paid are apportioned between the finance charge and the reduction in the outstanding liability. Assets leased under operating leases are not recognised on the balance sheet. Paid and received leasing instalments are recognised in the period in which they occur.

Off-balance-sheet business

Contingent assets and liabilities are measured at the balance sheet date and disclosed in the notes. If an outflow of funds without a simultaneous usable inflow of funds is probable and estimable, a corresponding provision is recognised.

Transactions with related parties

Related parties (natural persons and legal entities) are parties which can directly or indirectly exert a significant influence on the group's financial and operational decisions. Organisations that for their part are directly or indirectly controlled by related parties are likewise deemed to be related. All material transactions and resulting balances or liabilities vis-à-vis related parties are disclosed in these consolidated financial statements.

Notes to the consolidated financial statements: notes

1 NET SALES FROM GOODS AND SERVICES

	2018	2017
CHF thousand		
Net sales from goods and services	2,073,879	1,835,469
Revenue from energy business	2,049,398	1,809,322
Revenues from services and other usual business activities	24,481	26,147

Revenue from energy business and revenues from services and other usual business activities are recognised in the income statement when delivery of goods or services has been performed. Sales of products and related services are broken down into their material performance obligations, measured, and realised on the date they are performed.

A breakdown of net revenues by Repower business segment is presented in the note on segment reporting (Note 37).

2 INTERNALLY PRODUCED AND CAPITALISED ASSETS

	2018	2017
CHFthousand		
Own costs capitalised	6,946	6,014

Internally produced and capitalised assets essentially comprise investments in Repower's generation and grid assets.

3 CHANGE IN INVENTORY OF SALES ORDERS

	2018	2017
CHF thousand		
Change in inventory of sales orders	1,052	-707

The change in inventory of sales orders relates to as yet uncompleted work for third parties.

4 OTHER OPERATING INCOME

	2018	2017
CHF thousand		
Other operating income	8,137	5,963
Profit from disposal of tangible assets	633	2,860
Refund from insurance for operating loss	2,944	-
Revenue from other operating activities	4,560	3,103

The profits from the disposal of tangible assets in the prior year relate in particular to proceeds from the sale of properties in other segments and activities.

The overhaul of the Teverola power plant scheduled for the first quarter took considerably longer than expected owing to technical problems. The interruption in the operation of the plant is insured. In the second half of 2018 Repower received reimbursement of CHF 2,944 thousand from its business interruption insurance.

5 EARNINGS FROM ASSOCIATES AND JOINT VENTURES

	2018	2017
CHF thousand		
Share of earnings from associates and joint ventures	-3,936	-3,406
Associated organisations	-3,938	-3,418
Joint ventures	2	12

The development of interests in associates and joint ventures is shown in Note 17.

6 ENERGY PROCUREMENT

	2018	2017
CHFthousand		
Energy procurement	-1,826,488	-1,600,944

In 2018 provisions of CHF 5,954 thousand were made for long-term energy procurement agreements (versus CHF 1,719 thousand the prior year). Information on the development of provisions can be found in Note 27.

7 CONCESSION FEES

2018	2017
-16,974	-17,831
-9,365	-9,608
-7,609	-8,223
2018	2017
-73,160	-67,977
-57,669	-53,581
-15,491	-14,396
2018	2017
-31,948	-30,847
-7,554	-8,283
-24,394	-22,564
	-9,365 -7,609 2018 -73,160 -57,669 -15,491 2018 -31,948 -7,554

The materials and outside services item contains expenses for maintaining and operating technical assets, external services for operational processes and the performance of services by third parties.

10 OTHER OPERATING EXPENSES

	2018	2017
CHF thousand		
Other operating expenses	-55,543	-46,573
Cost of premises	-4,133	-3,701
Vehicle and transport costs	-2,217	-2,284
Administrative costs	-9,138	-7,835
IT costs	-10,343	-8,280
Marketing & communications	-9,268	-7,078
Allowances for doubtful accounts	-5,573	-7,213
Capital taxes, levies and fees	-6,265	-3,842
Other operating expenses	-8,606	-6,340

Information on the development of allowances for doubtful accounts can be found in Note 21.

11 DEPRECIATION/AMORTISATION, IMPAIRMENT AND REVERSAL OF IMPAIRMENT OF TANGIBLE ASSETS

	2018	2017
CHF thousand		
Depreciation and value adjustments of tangible assets	-43,459	-41,724

Neither impairment gains nor impairment losses were recognised in 2017 and 2018.

12 DEPRECIATION/AMORTISATION, IMPAIRMENT AND REVERSAL OF IMPAIRMENT OF INTANGIBLE ASSETS

	2018	2017
CHF thousand		
Amortisation and value adjustments of intangible assets	-3,133	-3,658

Neither impairment gains nor impairment losses were recognised in 2017 and 2018.

13 NET FINANCIAL INCOME

	2018	2017
CHF thousand		
Financial income	9,372	21,431
Interest income	726	928
Dividend income	224	288
Other financial income	24	90
Changes in the value of securities held for trading	8,398	1,450
Currency translation	-	18,675
Financial expenses	-25,548	-35,574
Interest expense	-9,318	-10,287
Interest accumulated on provisions	-1,217	-1,146
Changes in securities held for trading	-574	-18,370
Currency translation	-8,924	-
Loss on premature repayment of liabilities	-1,595	-1,468
Other financial expenses	-3,920	-4,303
Net financial result	-16,176	-14,143

In 2018 the losses on premature repayment of liabilities relate to the premature repayment or bonds with a nominal value of CHF 18,555 thousand; in 2017 they relate to the closing of an off-balance-sheet interest rate swap held until that point for hedging purposes.

The changes in the value of securities held for trading relate to interest rate swaps and forward exchange transactions to hedge currency and interest rate risks.

14 INCOME TAXES

	2018	2017
CHF thousand		
Income taxes referred to in the income statement	-2,875	363
Current income taxes	-4,096	335
Deferred income taxes	1,221	28

The reconciliation between the actual tax burden and the expected tax burden for the financial years ending on 31 December 2018 and 31 December 2017 is as follows:

	2018	2017
CHF thousand		
Reconciliation		
Income before taxes	19,197	19,636
Income tax rate for parent company	16.1%	16.1%
Income taxes at expected income tax rate	-3,095	-3,165
Tax effect from income taxed at other tax rates	-4,132	-1,878
Tax effect from tax-free income/non-tax-deductible expenses	20,910	493
Tax losses in the current year for which no deferred tax assets were recognised	-17,042	-8,434
Tax loss carryforwards for which no deferred tax assets were recognised	3,796	4,018
Regional production tax in Italy - IRAP	-1,573	-1,559
Re-evaluation of deferred tax on intercompany receivables	-	9,728
Income taxes for previous years	-928	-290
Non-usable withholding tax	-202	1,173
Other	-609	277
Income taxes referred to in the income statement	-2,875	363
Effective income tax rate	15.0%	-1.8%

Unrecognised tax loss carryforwards

On the balance sheet date there were unrecognised tax loss carryforwards of CHF 214,660 thousand (prior year: CHF 174,317 thousand). The offsettability of loss carryforwards against future earnings involves uncertainty.

This results in unrecognised deferred tax assets of CHF 43,218 thousand (prior year: CHF 37,770 thousand) Given the uncertainty involved in offsetting loss carryforwards against future earnings, deferred taxes are not capitalised (Swiss GAAP FER 11/23).

	Power		Assets under	Land and		
	plants	Grids	construction	buildings	Other	Total
CHF thousand						
Gross values at 1 January 2017	873,681	749,599	87,059	76,322	48,149	1,834,810
Own costs capitalised	-	241	5,773	-	-	6,014
Additions	-	179	13,630	184	3,759	17,752
Disposals	-10,734	-4,328	-9,428	-4,490	-1,438	-30,418
Reclassifications between asset classes	3,525	12,980	-16,686	-1,182	1,363	
Effect of currency translation	33,910	-	516	1,459	1,732	37,617
Gross values at 31 December 2017	900,382	758,671	80,864	72,293	53,565	1,865,775
Accumulated depreciation and						
value adjustments at 1 January 2017	-516,806	-425,415	-69,067	-34,795	-28,724	-1,074,807
Depreciation	-19,925	-17,447		-667	-3,685	-41,724
Disposals	10,734	3,683		3,111	1,259	18,787
Effect of currency translation	-20,334	-	-418	-1,276	-837	-22,865
Accumulated depreciation and value adjustments at 31						
December 2017	-546,331	-439,179	-69,485	-33,627	-31,987	-1,120,609
Net values at 31 December 2017	354,051	319,492	11,379	38,666	21,578	745,166
of which security pledged for debts						2,458
Gross values at 1 January 2018	900,382	758,671	80,864	72,293	53,565	1 065 775
Own costs capitalised	900,382	345	6,601	12,233	33,303	1,865,775 6,946
Additions	77	389	18,493	151	2,015	21,125
Additions from changes in consolidation	110,117	-	4,937	8	2,013	115,068
Disposals	110,117	-6,089	-9,522	-14		-15,750
Reclassifications between asset classes	320	18,165	-19,542	-14	1,125	-15,750
Effect of currency translation	-16,039	-	-309	-639	-848	-17,835
Gross values at 31 December 2018	994,857	771,481	81,522	71,731	55,738	1,975,329
Accumulated depreciation and						
value adjustments at 1 January 2018	-546,331	-439,179	-69,485	-33,627	-31,987	-1,120,609
Depreciation	-21,340	-17,226	-	-670	-4,223	-43,459
Disposals	-	4,941	9,517	14	118	14,590
Reclassifications between asset classes	-	-12	-	12	-	-
Effect of currency translation	9,627	-	188	574	437	10,826
Accumulated depreciation and value adjustments at 31						
December 2018	-558,044	-451,476	-59,780	-33,697	-35,655	-1,138,652
Net values at 31 December 2018	436,813	320,005	21,742	38,034	20,083	836,677
of which security pledged for debts						53,565

Land and buildings connected with power generation and grid facilities are stated under generation and grid assets.

The increase in the net values of tangible assets pledged as security for debts relates to mortgage assignments pledged for security for bank loans in connection with the business acquisition.

Leased tangible assets

Vehicles

The net carrying amount of the motor vehicles held as part of the finance leasing agreement totalled CHF 62 thousand (previous year: CHF 64 thousand) at the closing date.

Total lease liabilities come to CHF 32 thousand (prior year: CHF 53 thousand).

Generation assets

CHF 47,469 thousand of the addition in scope of consolidation relate to leased power plants (see the "Additions to the scope of consolidation" section).

The net carrying amount of the generation assets held as part of the finance leasing agreement totalled CHF 46,721 thousand (previous year: CHF 0 thousand) at the closing date.

Total lease liabilities come to CHF 31,375 thousand (prior year: CHF 0 thousand).

16 INTANGIBLE ASSETS

			Concessions and rights of		
	Goodwill	Software	use	Other	Total
CHF thousand					
Gross values at 1 January 2017	-	25,466	17,059	955	43,480
Additions	-	2,313	-	788	3,101
Disposals	-	-2,182	-	-	-2,182
Reclassifications between asset classes	-	234	-	-234	-
Effect of currency translation	-	648	87	77	812
Gross values at 31 December 2017	-	26,479	17,146	1,586	45,211
Accumulated amortisation and value adjustments at 1					
January 2017	-	-20,053	-12,219	-129	-32,401
Amortisation	-	-3,275	-348	-35	-3,658
Disposals	-	1,906	-	-	1,906
Effect of currency translation	-	-457	-	-13	-470
Accumulated amortisation and value adjustments at 31					
December 2017	-	-21,879	-12,567	-177	-34,623
Net values at 31 December 2017		4,600	4,579	1,409	10,588
Gross values at 1 January 2018	-	26,479	17,146	1,586	45,211
Additions	-	1,640	254	1,954	3,848
Additions from changes in consolidation	962	-	-	-	962
Disposals	-	-21	-	-	-21
Reclassifications between asset classes	-	1,093	-	-1,093	-
Effect of currency translation	-7	-349	-40	-62	-458
Gross values at 31 December 2018	955	28,842	17,360	2,385	49,542
Accumulated amortisation and					
value adjustments at 1 January 2018	-	-21,879	-12,567	-177	-34,623
Amortisation	-	-2,746	-352	-35	-3,133
Disposals	-	21	-	-	21
Effect of currency translation	-	274	-	7	281
Accumulated amortisation and value adjustments at 31					
December 2018	-	-24,330	-12,919	-205	-37,454
Net values at 31 December 2018	955	4,512	4,441	2,180	12,088

The CHF 962 thousand addition to goodwill relates to the acquisition of Elettrostudio Energia S.p.A. in December 2018 (see the "Additions to the scope of consolidation" section).

17 INVESTMENTS IN ASSOCIATED ORGANISATIONS AND JOINT VENTURES

	2018	2017
CHF thousand		
Investments in associates and joint ventures	3,945	3,632
ELIT.E S.p.A.	3,556	3,508
Aerochetto S.r.l.	-	-
tiko Energy Solutions AG	-	-
Terra di conte S.r.l.	257	-
Grischelectra AG	27	28
Kraftwerk Morteratsch AG	105	96
Carrying amounts at 1 January	3,632	3,162
Additions from changes in consolidation	267	-
Dividends	-1	-
Effect of currency translation	-138	285
Share of earnings	185	185
Carrying amounts at 31 December	3,945	3,632
Decrease in loans receivable		
01.01.2019	-15,530	-11,926
Share of earnings	-4,121	-3,591
Reclassification of loans receivable into equity	-	523
Effect of currency translation	247	-536
31 December	-19,404	-15,530

Part of the net investments in associates tiko Energy Solutions AG and Aerochetto S.r.l. are loans extended to these entities recognised under financial assets. Losses of CHF 19,404 thousand in excess of the carrying value of the investments (prior year: CHF 15,530 thousand) were netted with the loans (Note 18).

18 FINANCIAL ASSETS

	31.12.2018	31.12.2017
CHF thousand		
Financial assets	45,440	62,783
AKEB Aktiengesellschaft für Kernenergiebeteiligungen	6,300	6,300
Kraftwerke Hinterrhein AG	6,500	6,500
Loans receivable	5,989	6,516
Non-current securities	4,074	3,387
Employer contribution reserves	68	80
Fixed term deposits	22,509	40,000

Repower holds interests of 7.0 per cent and 6.5 per cent respectively in the partner plants AKEB Aktiengesellschaft für Kernenergie-Beteiligungen, Lucerne, and Kraftwerke Hinterrhein AG, Thusis. These investments are carried at acquisition cost.

The active loans relate to loans to associates and joint ventures. Accumulated impairments of CHF 19,404 thousand (prior year: CHF 15,530 thousand) were recognised under this item (see Note 17).

Information on the development of the employer contribution reserve account can be found in Note 34.

19 DEFERRED TAX ASSETS

	2018	2017
CHF thousand		
Deferred tax assets	37,810	34,141

The tax rates used to calculate deferred income tax items are 16.1 per cent for Switzerland, 24.0 per cent for Italy, and between 29.0 and 32.8 per cent for Germany.

20 INVENTORIES

	31.12.2018	31.12.2017
CHF thousand		
Inventories	40,302	24,745
Emission certificates	5,836	8,660
Gas	23,527	7,142
Work in progress	5,418	3,245
Inventories of materials	5,521	5,698

Work in progress relates to services provided by Repower to third parties and not yet billed. In the 2018 financial year no impairment loss was recognised on inventories (prior year: CHF 0 thousand), and CHF 18 thousand (prior year: CHF 36 thousand) in impairment losses was reversed.

21 RECEIVABLES FROM GOODS AND SERVICES

	31.12.2018	31.12.2017
CHF thousand		
Trade accounts receivable	324,354	382,940
Trade accounts receivable	336,213	392,539
Allowances for doubtful accounts	-11,859	-9,599
Development of allowances for doubtful accounts Carrying amount at 1 January	9,599	43,807
Additions	4,992	9,515
Utilisations	-2,206	-44,110
Reversals	-175	-3,527
Effect of currency translation	-351	3,914
End balance at 31 December	11,859	9,599

The stated receivables from goods and services also include claims on associates and joint ventures amounting to CHF 2,200 thousand (prior year: CHF 6,638 thousand).

Receivables from goods and services are measured by applying individual and lump-sum adjustments to the non-impaired positions based on their maturity structure and historical experience.

In 2017 impaired receivables were sold to a factoring company. This transaction resulted in a loss of CHF 586 thousand recognised under other operating expense in the Market Italy segment.

22 OTHER RECEIVABLES

	31.12.2018	31.12.2017
CHF thousand		
Other receivables	26,150	32,513
Current income tax receivables	5,338	6,290
VAT receivables	5,373	7,646
Advance payments for inventories	3,347	2,418
Security deposits paid	4,189	6,280
Other receivables	7,903	9,879
23 PREPAID EXPENSES AND ACCRUED INCOME		
	31.12.2018	31.12.2017
CHF thousand	31.12.2010	71.12.2017
Prepaid expenses and accrued income	3,674	2,876
24 SECURITIES	21 12 2010	21 12 2017
CHF thousand	31.12.2018	31.12.2017
Cili tilousana		
Securities	63,684	20,530
Fixed term deposits (4-12 months)	61,269	20,000
Forward foreign currency contracts	2,000	414
Other securities	2,000 415	116
Other securities 25 REPLACEMENT VALUES OF HELD-FOR-TRADING POSITIONS	415	116
Other securities 25 REPLACEMENT VALUES OF HELD-FOR-TRADING POSITIONS CHF thousand	31.12.2018	31.12.2017
Other securities 25 REPLACEMENT VALUES OF HELD-FOR-TRADING POSITIONS CHF thousand Positive replacement values	31.12.2018 162,117	31.12.2017 108,028
Other securities 25 REPLACEMENT VALUES OF HELD-FOR-TRADING POSITIONS CHF thousand Positive replacement values Negative replacement values	31.12.2018 162,117 150,277	116 31.12.2017 108,028 107,153
Other securities 25 REPLACEMENT VALUES OF HELD-FOR-TRADING POSITIONS CHF thousand Positive replacement values Negative replacement values	31.12.2018 162,117	31.12.2017 108,028
Other securities 25 REPLACEMENT VALUES OF HELD-FOR-TRADING POSITIONS CHF thousand Positive replacement values Negative replacement values 26 CASH AND CASH EQUIVALENTS CHF thousand Cash and cash equivalents	31.12.2018 162,117 150,277 31.12.2018	31.12.2017 108,028 107,153 31.12.2017
Other securities 25 REPLACEMENT VALUES OF HELD-FOR-TRADING POSITIONS CHF thousand Positive replacement values Negative replacement values 26 CASH AND CASH EQUIVALENTS CHF thousand Cash and cash equivalents Sight deposits	31.12.2018 162,117 150,277 31.12.2018 316,314 221,238	31.12.2017 108,028 107,153 31.12.2017 394,479 259,373
Other securities 25 REPLACEMENT VALUES OF HELD-FOR-TRADING POSITIONS CHF thousand Positive replacement values Negative replacement values 26 CASH AND CASH EQUIVALENTS CHF thousand Cash and cash equivalents	31.12.2018 162,117 150,277 31.12.2018	31.12.2017 108,028 107,153 31.12.2017
Other securities 25 REPLACEMENT VALUES OF HELD-FOR-TRADING POSITIONS CHF thousand Positive replacement values Negative replacement values 26 CASH AND CASH EQUIVALENTS CHF thousand Cash and cash equivalents Sight deposits	31.12.2018 162,117 150,277 31.12.2018 316,314 221,238 95,076	31.12.2017 108,028 107,153 31.12.2017 394,479 259,373
Other securities 25 REPLACEMENT VALUES OF HELD-FOR-TRADING POSITIONS CHF thousand Positive replacement values Negative replacement values 26 CASH AND CASH EQUIVALENTS CHF thousand Cash and cash equivalents Sight deposits Cash invested for less than 90 days At the balance sheet date, Repower also has the following unused bank	31.12.2018 162,117 150,277 31.12.2018 316,314 221,238 95,076	31.12.2017 108,028 107,153 31.12.2017 394,479 259,373
Other securities 25 REPLACEMENT VALUES OF HELD-FOR-TRADING POSITIONS CHF thousand Positive replacement values Negative replacement values 26 CASH AND CASH EQUIVALENTS CHF thousand Cash and cash equivalents Sight deposits Cash invested for less than 90 days At the balance sheet date, Repower also has the following unused bank CHF thousand	31.12.2018 162,117 150,277 31.12.2018 316,314 221,238 95,076 credit lines:	31.12.2017 108,028 107,153 31.12.2017 394,479 259,373 135,106
Other securities 25 REPLACEMENT VALUES OF HELD-FOR-TRADING POSITIONS CHF thousand Positive replacement values Negative replacement values 26 CASH AND CASH EQUIVALENTS CHF thousand Cash and cash equivalents Sight deposits Cash invested for less than 90 days At the balance sheet date, Repower also has the following unused bank CHF thousand Credit lines	31.12.2018 162,117 150,277 31.12.2018 316,314 221,238 95,076 credit lines: 31.12.2018	31.12.2017 108,028 107,153 31.12.2017 394,479 259,373 135,106 31.12.2017
Other securities 25 REPLACEMENT VALUES OF HELD-FOR-TRADING POSITIONS CHF thousand Positive replacement values Negative replacement values 26 CASH AND CASH EQUIVALENTS CHF thousand Cash and cash equivalents Sight deposits Cash invested for less than 90 days At the balance sheet date, Repower also has the following unused bank CHF thousand	31.12.2018 162,117 150,277 31.12.2018 316,314 221,238 95,076 credit lines:	31.12.2017 108,028 107,153 31.12.2017 394,479 259,373 135,106

27 PROVISIONS

		Dismantling	Provisions for onerous contracts	Severance	Other provisions	Total
CHF thousand	proceedings	provisions	contracts	pay	provisions	iotai
Carrying value at 1 January 2017	1,697	2,440	10,581	3,252	2,130	20,100
Additions	-	277		555	474	1,306
Utilisations	-423	-		-414	-96	-933
Reversals	-578	-	-1,719	-	-299	-2,596
Interest	-	30	1,116	-	-	1,146
Effect of currency translation	100	179		299	195	773
Carrying value at 31 December 2017	796	2,926	9,978	3,692	2,404	19,796
Carrying value at 1 January 2018	796	2,926	9,978	3,692	2,404	19,796
Additions	231	-	-	588	391	1,210
Additions from changes in consolidation	11	1,665	-	-	-	1,676
Utilisations	-	-	-	-275	-92	-367
Reversals	-	-	-5,954	-217	-951	-7,122
Interest	-	39	1,178	-	-	1,217
Effect of currency translation	-35	-98	-	-139	-73	-345
Carrying value at 31 December 2018	1,003	4,532	5,202	3,649	1,679	16,065
Non-current Provisions						
Carrying value at 31 December 2017	796	2,926	9,978	3,692	2,145	19,537
Carrying value at 31 December 2018	1,003	4,532	5,202	3,649	1,647	16,033
Current provisions						
Carrying value at 31 December 2017	-	-	_	-	259	259
Carrying value at 31 December 2018	-	-	-	-	32	32

PROVISIONS FOR ONEROUS CONTRACTS

Provisions had been recognised for onerous energy procurement contracts in prior years. The reversal in the amount of CHF 5,954 thousand (prior year: CHF 1,719 thousand), the result of high prices, was recognised under energy procurement in the Market Switzerland segment. The provision was calculated on the basis of a risk-adjusted interest rate of 7.41 per cent (prior year: 11.15 per cent).

SEVERANCE PAY

When an employment relationship is terminated in Italy, the employee is entitled to severance pay corresponding to around one month's pay for each year of employment (see Note 34).

DISMANTLING PROVISIONS

The dismantling provisions category comprises various provisions for the dismantling of operating installations. Taken individually they are immaterial.

28 DEFERRED TAX LIABILITIES

	2018	2017
CHFthousand		
Deferred tax liabilities	24,243	21,368

The tax rates used to calculate deferred income tax items are 16.1 per cent for Switzerland, 24.0 per cent for Italy, and between 29.0 and 32.8 per cent for Germany.

				Maturity 1-	Maturity more than 5	Total Non
	Currency	Interest rate	Current	years		Current
CHF thousand						
Financial liabilities 31.12.2018			11,437	154,817	275,464	430,281
Bonds	CHF	2.4%	-200	95,927	-	95,927
Loans	CHF	1.2% - 3.6%	75	10,865	70,000	80,865
Loans ¹⁾	EUR	variable	3,420	17,004	30,311	47,315
Loans	EUR	1.7% - 1.9%	-	-	56,345	56,345
Liabilities for finance leasing	CHF	2.5%	21	11	-	11
Liabilities for finance leasing	EUR	1.2% - 1.4%	2,895	12,079	16,401	28,480
Loan from minorities	CHF	no interest	390	1,560	18,331	19,891
Loan from minorities	CHF	0.3%	852	3,409	52,834	56,243
Loan from minorities	EUR	no interest	-57	-228	3,340	3,112
Loan from minorities	EUR	3.9%	3,084	13,601	13,752	27,353
Registered bond	EUR	3.4%	-7	-29	2,740	2,711
Other financial liabilities 2)	CHF	no interest	719	213	-	213
Other financial liabilities	EUR	no interest	189	405	-	405
Forward foreign currency contracts	CHF		56	-	-	-
Swaps	CHF		-	-	11,410	11,410
Financial liabilities are carried in the following						
currencies:						
Swiss francs			1,913	111,985	152,575	264,560
Euro (translated)			9,524	42,832	122,889	165,721

¹⁾ This item includes bank loans in the amount of TCHF 40'069 coming from the acquired companies. The fixed assets pledged in this connection are disclosed in Note 15.

²⁾ Mortgage assignments were pledged as security for the investment loan of TCHF 425. The fixed assets pledged in this connection are disclosed in Note 15.

	Currency	Interest rate	Current	Maturity 1- years	Maturity more than 5 years	Total Non Current
CHF thousand						
Financial liabilities 31.12.2017			40,151	134,471	243,981	378,452
Bonds	CHF	2.4%	-239	114,144	-	114,144
Loans	CHF	1.2% - 3.6%	25,075	940	80,000	80,940
Loans	EUR	1.7% - 1.9%	-	-	58,510	58,510
Liabilities for finance leasing	CHF	2.5%	21	32	-	32
Loan from minorities	CHF	no interest	390	1,560	18,721	20,281
Loan from minorities	CHF	0.3%	997	3,409	53,542	56,951
Loan from minorities	EUR	3.9%	3,081	13,589	18,019	31,608
Registered bond	EUR	3.4%	-7	-30	2,838	2,808
Other financial liabilities 1)	CHF	no interest	722	425	-	425
Other financial liabilities	EUR	no interest	369	402	-	402
Forward foreign currency contracts	CHF		9,742	-	-	-
Swaps	CHF		-	-	12,351	12,351
Financial liabilities are carried in the following						
currencies:						
Swiss francs			36,708	120,510	164,614	285,124
Euro (translated)			3,443	13,961	79,367	93,328

¹⁾ Mortgage assignments were pledged as security for the investment loan of TCHF 638. The fixed assets pledged in this connection are disclosed in Note 15.

Negative amounts presented in the table are scheduled allocations of net expenditures.

30 OTHER NON-CURRENT LIABILITIES

	2018	2017
CHF thousand		
Other non-current liabilities	63,500	63,081
Connection fees and grid cost contributions	63,273	62,982
Other	227	99

This item comprises accrued connection fees and grid cost contributions received from customers, which are charged to profit or loss over a period of 35 years via net sales from goods and services in the Market Switzerland segment.

31 TRADE ACCOUNTS PAYABLE

	31.12.2018	31.12.2017
CHF thousand		
Trade accounts payable	323,990	380,401

The stated trade accounts payable also include liabilities vis-à-vis associates and joint ventures amounting to CHF 2,689 thousand (prior year: CHF 889 thousand)

32 OTHER CURRENT LIABILITIES

	31.12.2018	31.12.2017
CHF thousand		
Other current liabilities	29,109	26,102
Current income tax liabilities	1,390	501
VAT liabilities	513	3,262
Connection fees and grid cost contributions	3,576	3,529
Customer prepayments	3,917	785
Excise taxes	7,778	5,918
Other current liabilities	11,935	12,107

The customer prepayments item contains prepayments of CHF 3,855 thousand (prior year: CHF 0) for third-party contracts.

33 DEFERRED INCOME AND ACCRUED EXPENSES

	31.12.2018	31.12.2017
CHF thousand		
Deferred income and accrued expenses	16,711	16,461
Deferred income for capital and other taxes, charges and levies	5,306	5,158
Accrued interest	2,710	3,655
Accrued annual leave and overtime	5,760	5,700
Accrued other personnel expenses	2,601	1,667
Other accrued expenses	334	281

34 PENSION SCHEMES

EMPLOYER CONTRIBUTION RESERVES

	Nominal value	Balanc	e sheet	Additions/utilisations	Result o personnel	
	31.12.2018	31.12.2018	31.12.2017	2018	2018	2017
CHF thousand						
Pension institutions	68	68	80	-12	-12	-12

For reasons of materiality, employer contribution reserves are not discounted. The nominal value corresponds to the carrying value. Employer contribution reserves are recognised under non-current financial assets.

ECONOMIC BENEFIT/ECONOMIC LIABILITY AND PENSION BENEFIT EXPENSES

	Overfunding/ underfunding	_	on's share of c liability	Change on prior year	contributions concerning the business period	expense	benefit s within expenses
	31.12.2018	31.12.2018	31.12.2017	2018	2018	2018	2017
CHF thousand							
Pension plans without							
overfunding/underfunding	-	-		-	3,620	3,620	3,417
Pension institutions with unfunded							
obligations	-	-3,649	-3,692	43	388	759	740
Total	-	-3,649	-3,692	43	4,008	4,379	4,157

The pension fund for employees of Repower AG is organised as a pension scheme of the collective foundation of the PKE Vorsorgestiftung Energie foundation. Swibi AG is affiliated to a joint pension scheme of the PKE Vorsorgestiftung Energie foundation. Based on the most recent financial statements available, neither of these pension schemes is under- or overfunded.

The item "Pension institutions without own assets" relates to the obligation to pay severance pay in Italy (see Note 27). The change in the stated provision in the income statement comes to CHF 371 thousand at the average exchange rate.

35 DERIVATIVE FINANCIAL INSTRUMENTS

	Replacement values		Replacement	values
	positive	negative	positive	negative
	31.12.20		31.12.20	17
CHF thousand				
On-balance-sheet derivatives				
Held for trading				
Interest derivatives	-	11,410	-	12,351
Currency derivatives	2,000	56	414	9,742
Energy derivatives	1,009,980	998,141	373,370	372,495
Total on-balance-sheet derivatives	1,011,980	1,009,607	373,784	394,588
Netting	-847,863	-847,863	-265,342	-265,342
Net value on balance sheet	164,117	161,744	108,442	129,246
Off-balance-sheet derivatives				
Held for cash flow hedges				
Interest derivatives	-	2,129	-	-
Energy derivatives	33,621	56,870	38,419	63,655
Total off-balance-sheet derivatives	33,621	58,999	38,419	63,655
Total derivative financial instruments	197,738	220,743	146,861	192,901

The line "netting" refers to the netting of energy derivatives transactions entered into with the same counterparty and with whom there are enforceable netting agreements.

Cash flow hedges used as hedging transactions are not recognised on the balance sheet and therefore do not yet impact the balance sheet. Off-balance-sheet energy and interest derivatives are used to hedge future cash flows with a high probability of occurrence.

The interest derivatives held for cash flow hedges come from the business acquisition in 2018 (see the "Additions to the scope of consolidation" section).

36 TRANSACTIONS WITH RELATED PARTIES

The balances and liabilities reported on the balance sheet and the transactions contained in the income statement vis-à-vis related parties are related to business with the main shareholders and Repower entities, associates, partner works and joint ventures controlled by them.

The following balance sheet and profit and loss items contain the following amounts vis-à-vis related third parties:

	31.12.2018	31.12.2017
CHF thousand		
Income statement item		
	67.750	00.000
Net Sales from goods and services	67,759	88,383
Energy procurement	-46,425	-35,047
Financial and other operating income	437	402
Financial and other operating expenses	-192	-200
Balance sheet item		
Assets		
Financial assets	5,873	7,516
Trade accounts receivable	4,245	17,177
Positive replacement values of held for trading positions	7,899	2,626
Liabilities		
Non-current liabilities	9,571	99
Trade accounts payable	8,218	981
Negative replacement values of held for trading positions	11,017	13,954
Off-balance-sheet energy derivatives		
Held for cash flow hedges		
Positive replacement values	453	786
Negative replacement values	6,694	6,126

Transactions are at market prices, or in the case of Grischelectra AG at annual costs.

Canton Graubünden is deemed to be a related party in its capacity as a shareholder. Official business such as levying taxes, concession-related charges, fees, etc., is done on a statutory basis and is therefore not included here. Canton Graubünden's energy business is transacted via Grischelectra AG, which is included as a related party in the table above.

In 2017 Repower sold 6 per cent of its interest in Repartner Produktions AG to the related party Elektrizitätswerke des Kantons Zürich (EKZ). The net cash inflows for the sale of the interests and the shareholder's loans granted to date by Repower come to CHF 5,721 thousand and CHF 9,779 thousand respectively. The disposal was made at carrying values. The sale of minority interests in Repartner Produktions AG has resulted in a CHF 5,721 thousand increase in Repower's consolidated equity.

In 2017 Repower AG sold the Morteratsch power plant, which it built, to the joint venture Kraftwerk Morteratsch AG at a carrying value of CHF 9,055 thousand, realising a gain of CHF 1,001 thousand.

Compensation paid to members of the board of directors and executive board is disclosed in the <u>Corporate governance</u> section.

37 SEGMENT REPORTING

Segment reporting is done by geographic market and reflects internal management and reporting structures. The information provided is that used by management for steering and assessing the business performance and development of the individual segments. For each business segment, internal steering, performance measurement and capital allocation are carried out on the basis of the segment's income before interest and income taxes (EBIT). Segment income is calculated on the basis of the accounting and valuation principles used at group level.

	Market Switzerland	Market Italy	Other segments and activities	Group
CHF thousand		acy	333,7,13,00	Э.Эр
2018				
Net sales from goods and services	715,313	1,419,405	-60,839	2,073,879
Net sales from goods and services	691,193	1,382,535	151	2,073,879
Net sales from goods and services between				
segments	24,120	36,870	-60,990	-
Earnings before interest and taxes (EBIT)	17,478	29,317	-11,422	35,373
			Other segments and	
	Market Switzerland	Market Italy	activities	Croun
CUE II	Market Switzeriana	Marketitaly	activities	Group
CHF thousand	Market Switzerland	Marketitaly	detivities	Стоир
CHF thousand 2017	Market Switzerland	Marketraly	uctivities	Gioup
	638,736	1,255,523	-58,790	1,835,469
2017		,		
2017 Net sales from goods and services	638,736	1,255,523	-58,790	1,835,469
2017 Net sales from goods and services Net sales from goods and services	638,736	1,255,523	-58,790	1,835,469

38 TREASURY SHARES

	20:	18	201	2017		
	Number of shares	Carrying amount in CHF	Number of shares	Carrying amount in CHF		
Initial balance at 1 January	256	15,365	382	20,713		
Purchases	605	42,835	2,637	152,507		
Disposals	-560	-36,116	-2,763	-157,855		
Ending balance at 31 December	301	22,084	256	15,365		

Purchases/disposals of treasury shares relate to Repower AG registered shares. In the year under review Repower AG bought 605 shares (prior year 2,637) at CHF 70.80 (prior year CHF 57.83) and sold 560 shares (prior year 2,763) at an average price of CHF 71.31 (prior year CHF 59.38).

39 OFF-BALANCE-SHEET BUSINESS

In the course of regular business the group granted guarantees, bank guarantees and sureties in favour of third parties, directly and via commercial banks. These came to CHF 150,236 thousand (prior year: CHF 179,744 thousand).

There is a service agreement for the Teverola power plant, concluded for 25 years and ending in June 2029. This resulted in an irrevocable payment obligation of CHF 11,970 thousand as per 31 December 2018 (prior year: CHF 13,613 thousand).

In the course of usual business, litigation can arise which results in contingent liabilities. These contingent liabilities are not expected to result in material liabilities within Repower Group in addition to the provisions already made for litigation (Note 27). On the other hand there is litigation under way where Repower is asserting its rights, which, if it is successful, could resulting in inflowing payments.

	31.12.2018	31.12.2017
CHF thousand		
Off-balance-sheet liabilities		
Operating lease (nominal value)	14,777	16,842
Due within 1 year	2,976	3,184
Due in 1-5 years	5,323	6,269
Due in more than 5 years	6,478	7,389
Procurement contracts	646,002	765,397
Due within 1 year	112,394	109,967
Due in 1-5 years	363,206	416,910
Due in more than 5 years	170,402	238,520

At the reporting date of the financial year under review, the outstanding minimum lease payments consisted of CHF 13,850 thousand for property and buildings (prior year: CHF 15,640 thousand) and CHF 927 thousand for motor vehicles (prior year CHF 1,202 thousand).

Obligations to take delivery of electrical energy on the basis of the interests in AKEB Aktiengesellschaft für Kernenergie, Lucerne, Kraftwerke Hinterrhein AG, Thusis, and Grischelectra AG are not included in the above table. The volume and price of electricity delivered depend on actual future production and costs incurred by these associates and joint ventures.

Pledges are recognised under the relevant assets.

40 EVENTS OCCURRING AFTER THE BALANCE SHEET DATE

In March 2019 Engie New Business acquired an interest in tiko Energy Solutions AG by way of a unilateral capital increase. Repower's interest in tiko Energy Solutions AG declines from 35.0 to 19.8 per cent. The entity is no longer recognised using the equity method under investments in associated organisations and joint ventures; instead, from 2019 it will be recognised as financial assets at cost. With the new investor on board and the related debt waiver, losses netted with investments and loan receivables for the application of the atequity method to the amount of CHF 6,481 thousand will be compensated as part of the net investment in tiko.

The group financial statements were approved for publication by the board of directors on 3 April 2019. They are subject to the approval of the annual general meeting, which will take place on 15 May 2019.

Report of the statutory auditor



Ernst & Young AG Maagplatz 1 Postfach CH-8010 Zürich Telefon +41 58 286 31 11 Fax +41 58 286 30 04 www.ey.com/ch

Zurich, 3 April 2019

To the Annual General Meeting of Repower AG, Brusio

REPORT OF THE AUDITORS ON THE AUDIT OF THE CONSOLIDATED FINANCIAL STATEMENTS

As statutory auditor, we have audited the financial statements of Repower AG, which comprise <u>the consolidated balance sheet</u>, <u>the consolidated income statement</u>, <u>the changes in consolidated equity</u>, <u>the consolidated cash flow statement</u> and <u>the notes to the consolidated financial statements</u>, for the year ended 31 December 2018.



BOARD OF DIRECTORS' RESPONSIBILITY

The board of directors is responsible for the preparation of the consolidated financial statements in accordance with Swiss GAAP FER and the requirements of the law. This responsibility includes designing, implementing and maintaining an internal control system relevant to the preparation of consolidated financial statements that are free from material misstatement, whether due to fraud or error. The board of directors is further responsible for selecting and applying appropriate accounting policies and making accounting estimates that are reasonable in the circumstances.



AUDITOR'S RESPONSIBILITY

Our responsibility is to express an opinion on these financial statements based on our audit. We conducted our audit in accordance with Swiss law and Swiss Auditing Standards. Those standards require that we plan and perform the audit to obtain reasonable assurance whether the consolidated financial statements are free from material misstatement.

An audit involves performing procedures to obtain audit evidence about the amounts and disclosures in the consolidated financial statements. The procedures selected depend on the auditor's judgement, including the assessment of the risks of material misstatement of the consolidated financial statements, whether due to fraud or error. In making those risk assessments, the auditor considers the internal control system relevant to the entity's preparation of the consolidated financial statements in order to design audit procedures that are appropriate in the circumstances, but not for the purpose of expressing an opinion on the effectiveness of the entity's internal control system. An audit also includes evaluating the appropriateness of the accounting policies used and the reasonableness of accounting estimates made, as well as evaluating the overall presentation of the consolidated financial statements. We believe that the audit evidence we have obtained is sufficient and appropriate to provide a basis for our audit opinion.



OPINION

In our opinion, the consolidated financial statements for the year ended 31 December 2018 give a true and fair view of the assets, liabilities, financial position and profit or loss in accordance with Swiss GAAP FER and comply with Swiss law.

88



REPORT ON KEY AUDIT MATTERS BASED ON THE CIRCULAR 1/2015 OF THE FEDERAL AUDIT OVERSIGHT AUTHORITY

Key audit matters are those matters that, in our professional judgement, were of most significance in our audit of the consolidated financial statements of the current period. These matters were addressed in the context of our audit of the consolidated financial statements as a whole, and in forming our opinion thereon, and we do not provide a separate opinion on these matters. For each matter below, our description of how our audit addressed the matter is provided in that context.

We have fulfilled the responsibilities described in the Auditor's Responsibilities section of our report, including in relation to these matters. Accordingly, our audit included the performance of procedures designed to respond to our assessment of the risks of material misstatement of the consolidated financial statements. The results of our audit procedures, including the procedures performed to address the matters below, provide the basis for our audit opinion on the consolidated financial statements.

Classification, valuation and presentation of energy derivatives

Risk

The accounting treatment of energy derivatives is a result of its classification as "held-for-trading" or "Cashflow-Hedges". Classification requires judgment and has a material impact on both consolidated balance sheet presentation and group result.

The valuation of these "held-for-trading" instruments is derived from observable market data on active markets. The positive and negative replacement values are presented net when legally enforceable netting agreements are in place.

The Company defines policies and procedures to account for energy contracts. These include the definition of segregation of duties and controls.

Due to the significance of these transactions, significant judgment and the potential impact on the financial statements, the accounting of energy derivatives was considered significant in our audit. Refer to notes 1 and 35 of the consolidated financial statements for further information.

Our audit response

We evaluated the Group's policies and procedures around classification, valuation and netting of open positions including the established segregation of duties and discussed these with the Group. We assessed internal controls over the Group's accounting for such trading activity.

For a sample of energy derivatives, we tested the observable inputs into valuation models by reference to externally available market data.

Our audit did not give rise to any objections with regard to the recognition and measurement of the energy derivatives.

Impairment of tangible assets

Risk

Tangible assets is a material balance sheet item amounting to 44.7% of total assets in the consolidated balance sheet. These comprise primarily power plants, grids and other non-current assets of the Group.

Tangible assets are subject to an impairment test at each balance sheet date. This test is based on indicators reflecting a possible impairment of the individual assets. The testing for potential impairments involves the use of estimates and assumptions, such as the forecast production volume, the forecast long-term energy price curve, foreign exchange rates impacting future earnings and cash flows. In addition, discount rates are relevant in obtaining a value in use as of the date of the valuation. Refer to Note 15 for further information.

Our audit response

We assessed the Group's valuation approach related to its tangible assets and related documentation. We further assessed the process to derive the underlying assumptions and estimates around forecast production volumes, the forecast long-term energy price curve and foreign exchange rates. We evaluated the internal controls related to the budgeting and forecasting process as well as the process to derive assumptions and estimates. We evaluated impairment testing model and involved valuation specialists.

We assessed the cash flows derived for each tested tangible asset and how the discount rate including applicable input variables was determined. We corroborated the input variables to the discount rate based on sources provided by the Group and tested them against observable market data.

Our audit did not give rise to any objections with regard to the process used to derive the assumptions and valuation of the tangible assets.



REPORT ON OTHER LEGAL REQUIREMENTS

We confirm that we meet the legal requirements on licensing according to the Auditor Oversight Act (AOA) and independence (article 728 CO and article 11 AOA) and that there are no circumstances incompatible with our independence.

In accordance with article 728a para. 1 item 3 CO and Swiss Auditing Standard 890, we confirm that an internal control system exists, which has been designed for the preparation of the consolidated financial statements according to the instructions of the board of directors.

We recommend that the financial statements submitted to you be approved.

Ernst & Young AG

Willy Hofstetter
Licensed Audit Experi

Licensed Audit Expert Licensed Audit Expert

Ralf Truffer

(Auditor in Charge)

Income statement

		2018	2017
CHF thousand			
	Note		
Net sales	1	691,709	613,259
Change in inventories for work in progress		1,052	-707
Own costs capitalised		6,948	6,014
Other operating income		27,588	29,672
Total operating revenue		727,297	648,238
Energy procurement		-580,786	-511,663
Materials and third party services		-19,805	-17,907
Concession fees		-16,611	-17,541
Personnel expenses		-49,827	-46,559
Other operating expenses		-24,313	-20,291
Depreciation/amortisation and impairment	2	-31,728	-26,792
Operating expenses		-723,070	-640,753
Operating earnings before interest, extraordinary items and taxes		4,227	7,485
Financial income		55,017	52,036
Financial expenses		-51,777	-48,678
Operating earnings before taxes		7,467	10,843
Non-operating income		682	923
Extraordinary, non-recurring or prior period income	3	1,217	17,210
Extraordinary, non-recurring or prior period expenses	4	-354	-801
Earnings before taxes		9,012	28,175
Taxes		-5,087	-2,839
Net earnings for the year		3,925	25,336

Balance sheet

		31.12.2018	31.12.2017
CHF thousand			
	Note		
Assets			
Cash and cash equivalents and current assets listed at the stock exchange	5	381,312	432,812
Current securities and other financial instruments not listed at the stock			
exchange	6	61,269	20,000
Trade accounts receivable	7	322,063	262,269
Other receivables	8	8,246	8,222
Inventories and non-invoiced services	9	10,725	11,590
Prepaid expenses and accrued income		2,791	4,658
Current assets		786,406	739,551
Financial assets	10	233,687	245,709
Shareholdings		233,422	250,630
Tangible assets		366,444	358,685
Intangible assets	11	16,507	21,549
Non-current assets		850,060	876,573
Total assets		1,636,466	1,616,124

		31.12.2018	31.12.2017
CHF thousand			_
	Note		
Liabilities and shareholders' equity			
Trade accounts payable	12	298,140	239,621
Current interest-bearing liabilities	13	2,029	27,029
Other current liabilities	14	136,571	121,998
Deferred income and accrued expenses		20,507	22,727
Current liabilities		457,247	411,375
Non-current interest-bearing liabilities	15	369,520	392,378
Other non-current liabilities	16	49,104	46,398
Non-current provisions		19,511	28,810
Non-current liabilities		438,135	467,586
Liabilities		895,382	878,961
Share capital		7,391	7,391
Legal reserve from capital		184,335	184,335
Legal reserve from retained earnings		17,123	17,123
Free reserves from earnings			
Other reserves		491,979	461,975
Retained earnings		40,278	66,354
Treasury shares		-22	-15
Shareholders' equity	18	741,084	737,163
Total liabilities and shareholder's equity		1,636,466	1,616,124

Notes to the financial statements: general

GENERAL

The company was established in 1904 under the name of Kraftwerke Brusio AG. In 2000, Kraftwerke Brusio AG (Poschiavo) merged with AG Bündner Kraftwerke (Klosters) and Rhätische Werke für Elektrizität (Thusis) to form Rätia Energie AG. In 2010 the company was renamed Repower AG. The purpose of the company is to generate, transmit, distribute, trade in and sell energy, and provide services directly or indirectly in this connection.

Financial Statements of Repower AG, Brusio

Notes to the financial statements: principles

A. ACCOUNTING PRINCIPLES

The present financial statements were prepared in accordance with the provisions of Swiss financial reporting law (Title Thirty-Two of the Code of Obligations).

B. ACCOUNTING AND VALUATION PRINCIPLES

The main items are recognised as follows:

CASH AND CASH EQUIVALENTS

Cash and cash equivalents comprise cash holdings and bank and postal account balances, and are recognised on the balance sheet at nominal value.

CURRENT ASSETS WITH A STOCK EXCHANGE PRICE

Derivative financial instruments held for trading with a directly observable market price or directly observable input parameters are recognised at fair value. Fluctuation reserves are not created.

HEDGING TRANSACTIONS

Future cash flows in foreign currencies can be hedged. The corresponding derivative is recognised in profit or loss on the occurrence of the underlying transaction.

TRADE ACCOUNTS RECEIVABLE

Trade accounts receivable are recognised at nominal value and impaired if necessary. The amount at the end of the period may be subjected to a flat rate impairment at a rate accepted for tax purposes.

OTHER RECEIVABLES

Other receivables are measured at nominal values. Any counterparty risks are accounted for by means of necessary impairment.

INVENTORIES AND NON-INVOICED SERVICES

Inventories and non-invoiced services are recognised at acquisition or production cost taking account of economically necessary impairments. Otherwise impairment may be done at a rate accepted for tax purposes.

PREPAID EXPENSES AND ACCRUED INCOME/DEFERRED INCOME AND ACCRUED EXPENSES

Prepaid expenses and accrued income/deferred income and accrued expenses comprise the asset and liability items resulting from the accrual and deferral of individual items of expense and income in accordance with the accrual and matching principle. The origination costs of interest-bearing liabilities are capitalised under prepaid expenses and accrued income. Prepaid expenses and accrued income/deferred income and accrued expenses are recognised at nominal values.

FINANCIAL ASSETS AND SHAREHOLDINGS

Financial assets and shareholdings are recognised at cost taking account of necessary impairment. Financial assets and shareholdings are measured on a unit of account basis.

TANGIBLE ASSETS

Tangible assets are recognised at acquisition or production cost less accumulated depreciation and any impairment losses. Amortisation is done on a straight-line basis over the subsequent useful life.

Indefinite; any impairments are recognised immediately		
30 – 60 years		
en available for		
,		

INTANGIBLE ASSETS

Intangible assets are amortised on a straight-line basis. If there are indications of overvaluation, necessary impairments are taken into account.

CURRENT LIABILITIES

Current liabilities are recognised at nominal value.

NON-CURRENT LIABILITIES

Non-current liabilities comprise a) long-term, interest-bearing financial liabilities at nominal value and b) other non-interest-bearing long-term liabilities.

PROVISIONS

A provision is a probable liability on the basis of a past event; the amount of the liability and/or the date on which it will fall due is uncertain but can be estimated. The amount of provisions is based on the management's assessment, and reflects the future outflows of funds that can be anticipated as of the balance sheet date.

TREASURY SHARES

Treasury shares are recognised as a negative item in shareholders' equity on the date of acquisition, without any subsequent measurement. On resale the profit or loss is booked directly to free reserves from earnings under the other reserves.

Notes to the financial statements: C. Notes

1 NET SALES

I NET SALES		
	2018	2017
CHF thousand		
Net sales	691,709	613,259
Revenue from energy sales	688,275	606,342
Gains on held-for-trading positions	3,434	6,917
2 DEPRECIATION/AMORTISATION AND IMPAIRMENT		
	2018	2017
CHF thousand		
Depreciation/amortisation and impairment	-31,728	-26,792
Depreciation of tangible assets	-15,966	-15,358
Amortisation of intangible assets	-6,207	-6,215
Amortisation of financial assets and investments	-	-10
Impairment of tangible assets	-	-510
Impairment of financial assets and investments	-9,555	-4,699
3 EXTRAORDINARY, NON-RECURRING OR PRIOR-PERIOD INCO	DME	
	2018	2017
CHF thousand		
Extraordinary, non-recurring or prior period income	1,217	17,210
Gains on disposals of assets	782	3,648
Other extraordinary, non-recurring or prior period income 1)	435	13,562

¹⁾ In the year under review, this position mainly includes insurance reimbursements for claims and an indemnity received following the termination of a contract relating to a pre-emption right (previous year: primarly the release of reversion provisions).

4 EXTRAORDINARY, NON-RECURRING OR PRIOR PERIOD EXPENSES

	2018	2017
CHF thousand		
Extraordinary, non-recurring or prior period expenses	-354	-801
Loss on disposals of assets under construction	-5	-350
Loss on disposals of assets	-347	-335
Other extraordinary, non-recurring or prior period expenses	-2	-116

5 CASH AND CASH EQUIVALENTS AND CURRENT ASSETS LISTED AT THE STOCK EXCHANGE

	31.12.2018	31.12.2017
CHF thousand		
Cash and cash equivalents and current assets listed at the stock exchange	381,312	432,812
Cash and cash equivalents	217,094	332,721
Energy trading	27,320	307
Positive replacement values of held for trading positions	136,898	99,784
6 CURRENT SECURITIES AND OTHER FINANCIAL INSTRUMENTS NOT	LISTED AT THE STOCK	
EXCHANGE		
	31.12.2018	31.12.2017
CHF thousand		
Current securities and other financial instruments not listed at the stock exchange	61,269	20,000
Fixed- term deposits (maturity within 12 months)	61,269	20,000
7 RECEIVABLES FROM GOODS AND SERVICES		
	31.12.2018	31.12.2017
CHF thousand		
Trade accounts receivable	322,063	262,269
Third parties	273,097	215,041
Participants and management bodies	11,952	15,846
Investments	37,014	31,382
8 OTHER RECEIVABLES CHF thousand	31.12.2018	31.12.2017
CHF thousand		
Other receivables	8,246	8,222
Third parties	6,953	6,929
Investments	1,293	1,293
9 INVENTORIES AND NON-INVOICED SERVICES		
	31.12.2018	31.12.2017
CHF thousand		
Inventories and non-invoiced services	10,725	11,590
Inventories	6,428	8,345
Non-invoiced services	4,297	3,245
10 FINANCIAL ACCETS		
10 FINANCIAL ASSETS	31.12.2018	31.12.2017
CHF thousand		
Financial assets	233,687	245,709
Securities	2,547	2,542
Fixed-term deposits >12 months	20,000	40,000
Non-current receivables third parties	411	822
Loans to investments 1)	210,729	202,345

¹⁾ In the «Loans to investments» there is a credit, for which a subordination of 350 thousand francs has been granted.

11 INTANGIBLE ASSETS

	31.12.2018	31.12.2017
CHF thousand		
Intangible assets	16,507	21,549
Concessions and reversion waiver compensation 1)	12,562	18,100
Rights of use ¹⁾	1,307	1,136
Software	2,223	1,756
Intangible assets under development	415	557

¹⁾ In the year under review concessions and rights of use were reclassified from tangible assets to intangible assets.

12 TRADE CREDITORS

	31.12.2018	31.12.2017
CHF thousand		
Trade accounts payable	298,140	239,621
Third parties	271,289	210,675
Participants and management bodies	12,767	10,078
Investments	14,084	18,868

13 CURRENT INTEREST-BEARING LIABILITIES

			31.12.2018	31.12.2017
CHF thousand		_		
	Interest rate	Duration		
	merestrate	Daracion		
Current interest-bearing liabilities			2,029	27,029
Loans			-	25,000
Private placement	3.660%	2008-2018	-	25,000
Other current interest-bearing liabilities			2,029	2,029
Investments			2,029	2,029

14 OTHER CURRENT LIABILITIES

31.12.2018	31.12.2017
136,571	121,998
132,510	115,407
3,133	5,768
928	823
136,571	121,998
124,263	94,904
12,308	27,094
	136,571 132,510 3,133 928 136,571 124,263

15 NON-CURRENT INTEREST-BEARING LIABILITIES

CHF thousand			31.12.2018	31.12.2017
	Interest rate	Duration		
Non-current interest-bearing liabilities			369,520	392,378
Loans			136,346	138,510
Loan	2,500%	2010-2030	20,000	20,000
Private placement	3,625%	2008-2023	10,000	10,000
Bank loan	1.698%	2017-2024	28,173	29,255
Bank loan	1.922%	2017-2025	28,173	29,255
Bank loan	1.820%	2006-2026	50,000	50,000
Bonds			99,261	117,926
Bond	2.375%	2010-2022	96,445	115,000
Registered bond	3.400%	2014-2034	2,816	2,926
To investments			133,913	135,942

16 OTHER NON-CURRENT LIABILITIES

	31.12.2018	31.12.2017
CHF thousand		
Other non-current liabilities	49,104	46,398
Connection fees and grid cost contributions	8,287	4,552
Connection fees and grid cost contributions	8,287	4,552
Other non-current liabilities	40,817	41,846
Third parties ¹⁾	127	359
Investments	40,690	41,487

¹⁾ Includes an interest-free investment loan running from 2007 to 2020. Mortgage assignments were pledged as security; see further notes to the financial statements, contingent liabilities, sureties, guarantee obligations and pledges in favour of third parties.

17 PROVISIONS

	31.12.2018	31.12.2017
CHF thousand		
Provisions	19,511	28,810
For contract risks	5,202	9,978

¹⁾ Other risks include the value of interest rate swaps amounting to TCHF 11,410 (previous year: TCHF 12,351). Taken individually, the other items are immaterial.

18 EQUITY

	31.12.2018	31.12.2017
CHF thousand		
Shareholders' equity	741,084	737,163
Share capital	7,391	7,391
Share capital		
7,390,968 registered shares at a par value of CHF 1 per share	7,391	7,391
Reserves	693,437	663,433
Legal capital reserves		
Capital reserves	184,335	184,335
Legal reserve from retained earnings	17,123	17,123
Other reserves ¹⁾	491,979	461,975
Retained earnings	40,278	66,354
Retained earnings carried forward 1)	36,353	41,018
Net income for the year	3,925	25,336
Treasury shares	-22	-15

¹⁾ In the year under review the increase of TCHF 4 in other reserves is attributable to gains and losses from the sale of treasury shares. The previous year the general meeting of shareholders of 16 May 2018 approved a transfer of TCHF 30,000 from retained earnings to other reserves.

Share capital

Significant shareholders as defined by the Swiss Code of Obligations (OR) 663c (share of capital and voting rights):

	31.12.2018	31.12.2017
Elektrizitätswerke des Kantons Zürich (EKZ)	29.83%	29.83%
Canton Graubünden	21.96%	21.96%
UBS Clean Energy Infrastructure KGK (UBS-CEIS)	18.88%	18.88%
Axpo Holding AG, Baden	12.69%	12.69%

EIGENE TITEL

	20:	18	20:	17
	Number of shares	Carrying value in CHF	Number of shares	Carrying value in CHF
Initial balance at 1 January	256	15,365	382	20,714
Purchases	605	42,835	2,637	152,507
Disposals	-560	-36,116	-2,763	-157,856
End balance at 31 December	301	22,084	256	15,365

In the year under review Repower AG bought 605 shares at an average price of CHF 70.80 and sold 560 shares at an average price of CHF 71.31.

The prior year Repower AG bought 2,637 shares at an average price of CHF 57.83 and sold 2,763 shares at an average price of CHF 59.38.

Notes to the financial statements: D. Further notes

NET RELEASE OF HIDDEN RESERVES

In the reporting year, hidden reserves of CHF 8,166 thousand were released (prior year: CHF 7,193 thousand).

EMPLOYEE INFORMATION

In the year under review and the previous year Repower AG had more than 250 full-time positions on annual average.

DIRECT AND INDIRECT SHAREHOLDINGS

Direct participations

Direct participations					Share of equi	itv and votes
Company	Head office	Currency	Issued	Issued capital		%
			31.12.2018	31.12.2017	31.12.2018	31.12.2017
Ovra electrica Ferrera SA	Trun	CHF	3,000,000	3,000,000	49.00%	49.00%
SWIBI AG	Landquart	CHF	500,000	500,000	76.58%	76.68%
Alvezza SA in Liquidation	Disentis	CHF	500,000	500,000	62.00%	62.00%
Lagobianco SA	Poschiavo	CHF	1,000,000	1,000,000	100.00%	100.00%
Repartner Produktions AG	Poschiavo	CHF	20,000,000	20,000,000	51.00%	51.00%
tiko Energy Solutions AG ¹⁾	Ittigen	CHF	13,342,325	13,342,325	35.00%	35.00%
Kraftwerk Morteratsch AG ²⁾	Pontresina	CHF	500,000	500,000	10.00%	10.00%
Repower Deutschland GmbH	Dortmund	EUR	11,525,000	11,525,000	100.00%	100.00%
Repower Italia S.p.A.	Milan	EUR	2,000,000	2,000,000	100.00%	100.00%
MERA S.r.l.	Milan	EUR	100,000	100,000	100.00%	100.00%
EL.IT.E. S.p.A.	Milan	EUR	3,888,500	3,888,500	46.55%	46.55%

¹⁾ Swisscom Energy Solutions AG was renamed tiko Energy Solutions AG.

²⁾ Repower AG holds 10% of the share capital and 35.7% of the voting rights of Kraftwerk Morteratsch AG.

Indirect participations

Company Head office Currency Issued capi				ity and votes 1%		
			31.12.2018	31.12.2017	31.12.2018	31.12.2017
Repartner Wind GmbH	Dortmund	EUR	25,000	25,000	51.00%	51.00%
Repower Vendita Italia S.p.A.	Milan	EUR	4,000,000	4,000,000	100.00%	100.00%
SET S.p.A.	Milan	EUR	120,000	120,000	61.00%	61.00%
Energia Sud S.r.l.	Milan	EUR	1,500,000	1,500,000	100.00%	100.00%
SEA S.p.A. ¹⁾	Milan	EUR	120,000	120,000	65.00%	100.00%
REC S.r.l. ¹⁾	Milan	EUR	10,000	10,000	65.00%	100.00%
Immobiliare Saline S.r.l.	Milan	EUR	10,000	10,000	100.00%	100.00%
REV S.r.l.	Milan	EUR	10,000	10,000	100.00%	100.00%
Aerochetto S.r.l.	Catania	EUR	2,000,000	2,000,000	39.00%	39.00%
Repower Renewable S.p.A. 1)	Venice	EUR	66,735,660	-	65.00%	-
Impianto Eolico Pian dei Corsi S.r.l. ¹⁾	Venice	EUR	200,000	-	37.38%	
ESE Cerignola S.r.l. ¹⁾	Venice	EUR	100,000	-	65.00%	-
RES S.r.l. ¹⁾	Venice	EUR	150,000	-	65.00%	-
Cramet Energie S.r.l. ¹⁾	Venice	EUR	19,600	-	65.00%	-
ESE Trelizzi S.r.l. ¹⁾	Venice	EUR	19,600	-	65.00%	-
ESE Salento S.r.l. 1)	Venice	EUR	10,000	-	61.75%	-
Elettrosud Rinnovabili S.r.l. ¹⁾	Venice	EUR	10,000	-	65.00%	-
Quinta Energia S.r.l. ¹⁾	Erice	EUR	50,000	-	65.00%	
ESE Armo S.r.l. 1)	Venice	EUR	30,000		65.00%	
ESE Nurra S.r.l. 1)	Venice	EUR	200,000		33.15%	
ESE Castelguglielmo S.r.l. ¹⁾	Venice	EUR	30,000		65.00%	
Compagnia Energie Rinnovabili S.r.l. ¹⁾	Venice	EUR	100,000		65.00%	
Parco Eolico Buseto S.p.A. ¹⁾	Erice	EUR	500,000		65.00%	
ERA S.c.r.l ¹⁾	Venice	EUR	30,006		64.99%	
ESE Apricena S.r.l. ¹⁾	Venice	EUR	30,000		65.00%	
Terra di Conte S.r.l. ¹⁾	Lucera	EUR	10,000		32.50%	

¹⁾ Repower in partnering with Omnes and its Capenergy fund for the Repower Renewable joint venture. The group of new-consolidated companies was set up through the contribution of the existing companies SEA S.p.A. and REC S.r.l. and through cash contribution. Since 5th December 2018 Repower helds a 65% stake in the subholding Elettrostudio Energia S.p.A., then renamed Repower Renewable S.p.A..

CONTINGENT LIABILITIES, SURETIES, GUARANTEE OBLIGATIONS AND PLEDGES IN FAVOUR OF THIRD PARTIES

Joint liability for VAT group taxation SWIBI AG, Lagobianco SA, Repartner Produktions AG and Ovra electrica Ferrera SA.

To the benefit of group companies, letters of intent and financing agreements amounting to EUR 97 million (equivalent to CHF 109 million) were concluded (prior year: EUR 171 million, equivalent to CHF 200 million).

Guarantees in favour of third parties amounting to CHF 5.9 million and EUR 3.1 million (equivalent to CHF 3.5 million) were provided (prior year: CHF 0.5 million and EUR 3.0 million (equivalent to CHF 4.0 million)).

TOTAL ASSETS CEDED OR PLEDGED TO SECURE OWN LIABILITIES

Nominal value of mortgage assignment: CHF 2.55 million. of which CHF 213 thousand used (prior year: CHF 425 thousand).

During the year under review receivables did not include any in pledges lodged in the context of business, specifically trading operations (prior year; CHF 3.0 million).

LEASE LIABILITIES

The maturities of lease liabilities that do not mature or cannot be terminated within twelve months break down as follows:

	31.12.2018	31.12.2017
CHF thousand		
Lease liabilities	8,321	9,463
Within 1 year	1,220	1,269
2-5 years	3,580	3,937
Over 5 years	3,521	4,257

PENSION FUND LIABILITY

On the balance sheet date there is a liability to the pension fund of CHF 427 thousand (prior year: CHF 420 thousand).

RELATED PARTIES

Receivables and liabilities vis-à-vis direct or indirect participants and management bodies and vis-à-vis undertakings in which there is a direct or indirect participation are shown separately in the notes to the financial statements. Management bodies and participants are the members of the board of directors and shareholders (Note 18) of Repower AG and the auditors.

EVENTS OCCURRING AFTER THE BALANCE SHEET DATE

In March 2019 Engie New Business acquired an interest in tiko Energy Solutions AG by way of a unilateral capital increase. Repower's interest in tiko Energy Solutions AG declines from 35.0 to 19.8 per cent. With the new investor on board, a debt cut was granted to tiko. Repower's receivables from the loan to tiko must be impaired to the recoverable amount. The impairment to be recognised amounts to CHF 1,166 thousand.

The financial statements were approved for publication by the board of directors on 3 April 2019. They are subject to the approval of the annual general meeting, which will take place on 15 May 2019.

DISCLOSURES IN ACCORDANCE WITH ART. 663C OF THE SWISS CODE OF OBLIGATIONS AT 31 DECEMBER OF THE FINANCIAL YEAR:

Board of directors	Shares in 2018	Shares in 2017
Dr Urs Rengel (from 21.06.16)	400	400
Peter Eugster, vice-chairman (from 21.06.16)	1,400	1,200
Executive board	Shares in 2018	Shares in 2017
Executive board Kurt Bobst, CEO		
	2018	2017
Kurt Bobst, CEO	2018	2017 150

There are no other items which require disclosure.

Appropriation of retained earnings

The board of directors proposes the following appropriation of retained earnings to the annual general meeting:

Net earnings for the year 2018	CHF	3,924,820
Retained earnings carried forward	CHF	36,353,604
Retained earnings	CHF	40,278,424
Amount carried to other reserves	CHF	-20,000,000

Furthermore, the Board of Directors proposes to the Annual General Meeting a dividend of CHF 0.50 per registered share, to be paid from capital reserves:

Capital reserves carried forward	CHF	184,335,222
Dividend on share capital of 7.4 million CHF ¹⁾	CHF	-3,695,484
Capital reserves carried forward on the next year	CHF	180,639,738

¹⁾ Qualifies as tax-neutral repayment of capital in accordance with Art. 20 of the Federal Law on Direct Federal Tax, and Art. 5 of the Federal Law on Withholding Tax.

No dividend is paid on registered shares held by Repower AG on the payout date. This can reduce the actual dividend payout accordingly.

Subject to the approval of the Annual General Meeting, the dividend will be paid from capital reserves starting on 21 May 2019.

Poschiavo, 3 April 2019

For the Board of Directors:

Dr. Monika Krüsi Chair of the Board of Directors

U. UÜS

Report of the statutory auditor



Ernst & Young AG Maagplatz 1 Postfach CH-8010 Zürich Telefon +41 58 286 31 11 Fax +41 58 286 30 04 www.ey.com/ch

Zurich, 3 April 2019

To the Annual General Meeting of Repower AG, Brusio

REPORT OF THE STATUTORY AUDITOR ON THE FINANCIAL STATEMENTS

As statutory auditor, we have audited the attached financial statements of Repower AG, which comprise the <u>balance sheet</u>, <u>income statement</u> and <u>notes</u>, for the year ended 31 December 2018.



BOARD OF DIRECTORS' RESPONSIBILITY

The board of directors is responsible for the preparation of the financial statements in accordance with the requirements of Swiss law and the company's articles of incorporation. This responsibility includes designing, implementing and maintaining an internal control system relevant to the preparation of financial statements that are free from material misstatement, whether due to fraud or error. The board of directors is further responsible for selecting and applying appropriate accounting policies and making accounting estimates that are reasonable in the circumstances.



AUDITOR'S RESPONSIBILITY

Our responsibility is to express an opinion on these financial statements based on our audit. We conducted our audit in accordance with Swiss law and Swiss Auditing Standards. Those standards require that we plan and perform the audit to obtain reasonable assurance whether the financial statements are free from material misstatement.

An audit involves performing procedures to obtain audit evidence about the amounts and disclosures in the financial statements. The procedures selected depend on the auditor's judgement, including the assessment of the risks of material misstatement of the financial statements, whether due to fraud or error. In making those risk assessments, the auditor considers the internal control system relevant to the entity's preparation of the financial statements in order to design audit procedures that are appropriate in the circumstances, but not for the purpose of expressing an opinion on the effectiveness of the entity's internal control system. An audit also includes evaluating the appropriateness of the accounting policies used and the reasonableness of accounting estimates made, as well as evaluating the overall presentation of the financial statements. We believe that the audit evidence we have obtained is sufficient and appropriate to provide a basis for our audit opinion.



OPINION

In our opinion, the financial statements for the year ended 31 December 2018 comply with Swiss law and the company's articles of incorporation.



REPORT ON KEY AUDIT MATTERS BASED ON THE CIRCULAR 1/2015 OF THE FEDERAL AUDIT OVERSIGHT AUTHORITY

Key audit matters are those matters that, in our professional judgement, were of most significance in our audit of the financial statements of the current period. These matters were addressed in the context of our audit of the financial statements as a whole, and in forming our opinion thereon, and we do not provide a separate opinion on these matters. For each matter below, our description of how our audit addressed the matter is provided in that context.

We have fulfilled the responsibilities described in the Auditor's Responsibilities section of our report, including in relation to these matters. Accordingly, our audit included the performance of procedures designed to respond to our assessment of the risks of material misstatement of the financial statements. The results of our audit procedures, including the procedures performed to address the matters below, provide the basis for our audit opinion on the financial statements.

Recoverability of participations and loans to group companies

Risk

Participations and loans to group companies represent 27.1% of total assets and are therefore a material item in the balance sheet. Due to significance of the positions and the potential uncertainty around the profitability of participations in the respective markets they operate, the assessment of the recoverability of participations and loans to group companies was a focus area of our audit.

The Company assesses the recoverability of its participations and loans to group companies annually, considering future earnings, statutory equity and business prospects. This approach requires estimates and assumptions by the Company, such as forecast earnings and cash flows on an individual basis. Changes in estimates and assumptions including future business prospects have an impact on the recoverability of the positions.

Our audit response

We reviewed the Company's approach to assess the recoverability of its participations and loans to group companies. We evaluated how the Company determined profitability and equity and other relevant forecast information. We considered the internal controls framework around defining estimates and assumptions. We assessed the recoverability of each participation individually to corroborate our understanding about its business prospects and anticipated future developments with the Company.

Our audit did not give rise to any objections with regard to the procedure and valuation of the investments and loans to group companies.

Classification, valuation and presentation of energy derivatives

Risk

The accounting treatment of energy derivatives is a result of its classification as "held-for-trading" or "Cashflow-Hedges". Classification requires judgment and has a material impact on both balance sheet presentation and net income.

The valuation of these "held-for-trading" instruments is derived from observable market data on active markets. The positive and negative replacement values are presented net when legally enforceable netting agreements are in place.

The Company defines policies and procedures to account for energy contracts. They include the definition of segregation of duties and controls.

Due to the materiality of these transactions, significant judgments and the potential impact on the financial statements, the accounting of energy derivatives was a focus area of our audit. Refer to notes 1, 5 and 14 of the financial statements for further information.

Our audit response

We evaluated the Company's policies and procedures around classification, valuation and netting of open positions including the established segregation of duties and discussed these with the Company. We assessed internal controls over the Company's accounting for such trading activity.

For a sample of energy derivatives, we tested the observable inputs into valuation models by reference to externally available market data.

Our audit did not give rise to any objections with regard to the recognition and measurement of the energy derivatives.

Impairment of tangible assets

Risk

Tangible assets is a material balance amounting to 22.4% of total assets in the balance sheet. These comprise primarily power plants, grids and other non-current assets of the Company.

Tangible assets are subject to an impairment test at each balance sheet date. This test is based on indicators reflecting a possible impairment of the individual assets. The testing for potential impairments involves the use of estimates and assumptions, such as the forecast production volume, the forecast long-term energy price curve, foreign exchange rates impacting future earnings and cash flows. In addition, discount rates are relevant in

obtaining a value in use as of the date of the valuation.

Our audit response

We assessed the Company's valuation approach related to its tangible assets. We further assessed the process to derive the underlying assumptions and estimates around forecast production volumes, the forecast long-term energy price curve and foreign exchange rates. We evaluated the internal controls related to the budgeting and forecasting process as well as the process to derive assumptions and estimates. We evaluated impairment testing model and involved valuation specialists.

We assessed the cash flows derived for each tested tangible asset and how the discount rate including applicable input variables was determined. We corroborated the input variables to the discount rate based on sources provided by the Company and tested them against observable market data.

Our audit did not give rise to any objections with regard to the process used to derive the assumptions and valuation of the tangible assets.



REPORT ON OTHER LEGAL REQUIREMENTS

We confirm that we meet the legal requirements on licensing according to the Auditor Oversight Act (AOA) and independence (article 728 CO and article 11 AOA) and that there are no circumstances incompatible with our independence.

In accordance with article 728a para. 1 item 3 CO and Swiss Auditing Standard 890, we confirm that an internal control system exists, which has been designed for the preparation of financial statements according to the instructions of the board of directors.

We further confirm that the proposed appropriation of available earnings complies with Swiss law and the company's articles of incorporation. We recommend that the financial statements submitted to you be approved.

Ernst & Young AG

Willy Hofstetter (Auditor in Charge)

Licensed Audit Expert

Ralf Truffer

Licensed Audit Expert



2018 annual report

Events

The next dates in Repower's financial calendar:

- 15 May 2019: Annual general meeting in Pontresina
- 21 August 2019: Information on the first six months of 2019
- 29 October 2019: Analyst and investor conference
- 7 April 2020: Annual media conference
- 19 May 2020: Annual general meeting in Landquart

Publishing information

Publisher: Repower, Poschiavo, Switzerland

Design: Repower, Poschiavo, Switzerland

Editing: Repower, Poschiavo, Switzerland

Photos: Repower, Poschiavo, Switzerland

Icons: Icons made by Freepik are licensed by CC 3.0 BY (Coins/Jumping man) and nightwolfdezines (Safety

Traffic Cones)

Publishing system: Multimedia Solutions AG, Zurich, Switzerland

The annual report is published in German, Italian and English. In the event of differing interpretations, the German text is definitive.

April 2019